

LUKA PLOČE d.d.
Trg kralja Tomislava 21
20 340 Ploče

OIB: 51228874907

LUKA PLOČE d.d.

UNAUDITED SEPARATE
INTERIM FINANCIAL REPORT
FOR THE PERIOD
01.01.2024. TO 30.06.2024.

Ploče, July 2024

This version of our report is a translation from the original, which was prepared in the Croatian language. All possible care has been taken to ensure that the translation is an accurate representation of the original. However, in all matters of interpretation of information, views or opinions, the original language version of our report takes precedence over this translation.

for the 2nd quarter of 2024

The quarterly report in accordance with Article 468 of the ZTK comprises:

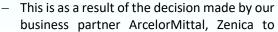
- i. QUARTERLY FINANCIAL REPORT
 - Balance sheet
 - Statement of profit or loss
 - Statement of cash flows
 - Statement of changes in equity
 - Notes
- ii. INTERIM MANAGEMENT REPORT
- iii. STATEMENT OF RESPONSIBILITY FOR COMPILING THE QUARTERLY REPORT

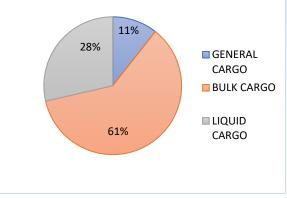
The report which follows relates to section ii. INTERIM MANAGEMENT REPORT.



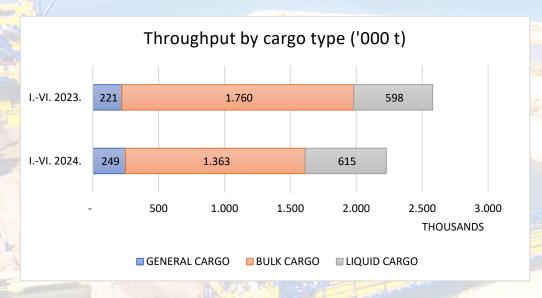
for the 2nd quarter of 2024

- The throughput for the period ended 30 June 2024 amounted to 2,227,315 tons, evidencing a decrease of 14% in comparison to the same period in the prior year (2023: 2,578,741 tons).
 - The total decrease in throughput is primarily attributed to a decline of 23% in bulk cargo throughput when compared to quarter 2 of 2023. This is the result of a 35% decrease in coal handling when compared to the same period in the prior year.





- shut down its coking plant that operated as part of the greater steel factory operations in Zenica, and which will continue to operate. (For many years ArcelorMittal Zenica imported large quantities of coal through the port of Ploče which was used as a raw material in the production of coke.) The consequence of this decision made by ArcelorMittal Zenica is that it will no longer import coal through the port of Ploče but will rather purchase coke partly in their domestic market of Bosnia and Herzegovina and in part they will import coke from the global market using vessels indirectly or directly through the port of Ploče.
- General cargo throughput evidenced an increase of 13% primarily attributed to the increase of throughput relating to steel coils. Liquid cargo throughput evidenced an increase of 3% when compared to the same period in the prior year.
- It is necessary to note that the Russian-Ukrainian crisis which emerged in 2022 has contributed positively to the Company's operations as a result of the disruption noted across global logistics flow chains and it continues to contribute positively during 2024 albeit to a significantly lesser extent. The total throughput of the Company continues to evidence high growth when compared to the levels of throughput prior to the crisis (28% growth when compared to the same period in 2021 (2021: 1,737,788 tons)).



• Income from sales amounted to 16,955 thousand euro, evidencing a decrease of 6% in comparison to the same period in the prior year (2023: 18,068 thousand euro). The decrease in throughput is not aligned to the decrease in income from sales, given sales price growth for handling services. Income from warehousing evidences a decrease of 26% when compared with same period in prior year and is the consequence of decreased throughput relating to bulk cargo.

for the 2nd quarter of 2024

- Income from trading amounted to 41,560 thousand euro, evidencing a 197% increase when compared to the same period in the prior year (2023: 14,003 thousand euro). This can be attributed to the increase the quantities of goods sold: during the second quarter of 2024 throughput from trading activities amounted to 185 thousand tons while for the same period in the prior year throughput from trading activities amounted to 55 thousand tons.
- Operating expenses excluding depreciation and amortisation amounted to 51,023 thousand euro (2023: 23,725 thousand euro), of which 40,611 thousand euro relates to the cost of goods sold (2023: 13,452 thousand euro). Operating expenses excluding the cost of goods sold evidence a 1% growth in comparison to the same period in the prior year. This slight increase can be attributed primarily to the growth in utilities costs (49%), security costs (32%), and water and drainage costs (148%).
- **EBITDA margin excluding the impact of trading** for the period ended 30 June 2024 amounted to **39%** while the EBITDA margin for the same period in 2023 amounted to 45%.

KEY FINANCIAL INDICATORS

	REALISED 1-6/2024	REALISED 1-6/2023
EBITDA (earnings before interest, taxation, depreciation and amortisation) ('000 euro)	7,635	8,895
EBITDA margin	13.02 %	27.27%
EBIT ('000 euro)	6,111	7,759
EBIT margin	10.42%	23.79%
Net profit before taxation ('000 euro)	5,407	7,148

	REALISED 1-6/2024	REALISED 2023
Liquidity ratios		
Working capital ('000 euro)	38,537	36,205
Current liquidity ratio	2.66	7.14
Working capital turn over	1.52	2.07
Working capital days	118	176
Days in period	180	365
Debt ratios		
Current liabilities/equity	0.29	0.08
Non-current liabilities/equity	0.24	0.25
Borrowings/equity	0.24	0.21
Liabilities/equity	0.53	0.33
Liabilities/assets	0.35	0.25
	REALISED 1-6/2024	REALISED 1-6/2023
Performance ratios		
EBITDA margin	13.02%	27.27%
EBIT margin	10.42%	23,79%
Net margin before taxation	9.22%	21.91%
Productivity indicators		
Number of employees	389	412
Income per employee	150,792	79,175

for the 2nd quarter of 2024

The Russian-Ukrainian crisis and impact of sanctions imposed against Russia on the business

Taking into consideration the previous two years, we note that the Russian-Ukrainian crisis has contributed positively to the Company's operations as a result of the disruption noted across global logistics flow chains. Namely, intensified congestion was noted in the northern ports with the Black Sea being positioned close to the warzone. This resulted in a heightened increase in vessel insurance costs which further contributed to the growth in overall costs of logistics across that route, coupled with already prominent congestion present. Consequently, the challenges redirected additional business by means of driving additional throughput to the Company. This can be seen when comparing current period throughput to the period prior to the crisis - an increase of 28% in throughput was noted when comparing quarter 2 of 2024 to quarter 2 of 2021.

The Company did not execute any financial transactions with any Russian financial institution and does not have financial exposure to same. There were no transactions with Russian goods during 2024, rather the Company substituted the same with American coal.

The Company has assessed the associated risks arising from the aforementioned as follows:

- Increase in the cost of transport, raw materials and supplies, energy and fuel (when compared to previous years before the conflict), which is further transferred to other costs.
- Given the significant increase in costs and compacted by logistical challenges faced, the Company has noted a significant increase in requests for advance payments by suppliers while the delivery time for receipt of goods from suppliers has been prolonged.

Although the above-mentioned risks still exist, a reduced inflationary pressure on the Company's operations compared to 2022 and 2023 has been observed (e.g. in terms of commodity prices). However, the pressure of heightened macroeconomic factors is still visible when considering the Company's operations, and that of our business partners'.

The Company continues to maintain a satisfactory level of liquid assets sufficient to meet all liabilities as they fall due.

Trade receivables, financial indebtedness and the Company's liquidity outlook

• Trade receivables as at 30 June 2024 amounted to 27.4 million euro, which evidences an increase of 24% when compared to the same period in the prior year. This can be attributed to the increase the quantities of goods sold: during the second quarter of 2024 throughput from trading activities amounted to 185 thousand tons while for the same period in the prior year throughput from trading activities amounted to 55 thousand tons. 76% of the total trade receivables are not yet due, of which 63% relate to trading goods not yet dispatched. 86% of overdue receivables have a maturity of less than 30 days.

Liabilities to banks amounted to 19,363 thousand euro on 30 June 2024. These relate to:

- Long term HBOR loan which was contracted in 2018 at a fixed interest rate, amounting to 10.2 million euro.
- Long term HPB loan which was contracted at a variable interest rate linked to the EURIBOR amounting to 4.2 million euro.
- Short term HPB loan, which was contracted at a variable interest rate linked to the EURIBOR amounting to 5 million euro. The Company repaid this loan in full during the 3rd quarter of 2024.

The Company has no other liabilities to banks.

for the 2nd quarter of 2024

Trade receivables, financial indebtedness and the Company's liquidity outlook (continued)

Cash and cash equivalents **increased** by **79%** from 17,114 thousand euro on 31 December 2023 to **30,709 thousand euro** on 30 June 2024. **Irrevocable letters of credit** amounted 164 thousand euro at 30 June 2024. These relate to the purchase of equipment.

The Company continues to maintain a satisfactory level of liquid assets sufficient to meet all liabilities as they fall due.

Human resources

Employee headcount has decreased from 412 employees as at 30 June 2023 to 389 employees as at 30 June 2024. Staff costs have increased by 4% when compared to the same period in the prior year. The average gross salary per employee amounts to 1,632 euro in quarter 2 of 2024, while the same amounted to 1,592 euro during the same period in the prior year, evidencing an increase of 2,5%.

Company acquisition – New Concrete Technologies d.o.o.

Luka Ploče d.d. signed a contract dated 22 May 2024, for the purchase of 100% of the shares in the company New concrete technologies d.o.o., Zagreb (hereinafter referred to as "NCT"). The estimated value of the transaction amounted to 3 million euro.

NCT is company that has a long-term sub-concession for cement mixing, testing and grading plants. With this acquisition Luka Ploče d.d. achieves the unification of the entire cement infrastructure.

NCT also owns a vessel registered with the Croatian Ship Register for carrying out dredging activities in the Republic of Croatia.

The acquisition of NCT demonstrates the Company's strategic focus on furthering its growth and reach through diversification of its business activities into new markets - such as the cement market and the market for technical maintenance of waterways.

In Ploče, 31 July 2024 Management Board of Luka Ploče d.d.

Annex 1	ISSUER'S GENERAL DATA										
Reporting period:	01.01.24 to 30.06.24										
Year:	2024										
Quarter:	2.										
Quarterly financial statements											
egistration number (MB): 03036138	Issuer's home Member State code:										
Entity's registration number (MBS): 090006523											
Personal identification number (OIB): 51228874907	LEI: 74780000P0WHNTXNI633										
Institution code: 2574											
Name of the issuer: Luka Ploče d.d.											
Postcode and town: 20340	Ploče										
treet and house number: Trg kralja Tomislava	21										
E-mail address: financije@luka-plod	ce.hr										
Web address: www.luka-ploce.hr											
Number of employees (end of the reporting 389											
Consolidated report: KN (K	(N-not consolidated/KD-consolidated)										
Audited: RN	(RN-not audited/RD-audited)										
Names of subsidiaries (according to IFRS):	Registered office: MB:										
Bookkeeping firm: Ne	(Yes/No) (name of the bookkeeping firm)										
Contact person: DANIELA MARELIĆ	me of the contact person)										
Telephone: 020 603 223	in or the sortial person)										
E-mail address: d.marelic@luka-plo	oce.hr										
Audit firm:)										
Certified auditor: (name and surname)											

BALANCE SHEET balance as at 30.06.2024

Submitter: Luka Ploče d.d.			in EUR
ltem	ADP code	Last day of the preceding business year	At the reporting date of the current period
1	2	3	4
A) RECEIVABLES FOR SUBSCRIBED CAPITAL UNPAID	001	0	0
B) FIXED ASSETS (ADP 003+010+020+031+036)	002	55.846.040	59.541.483
I INTANGIBLE ASSETS (ADP 004 to 009)	003	18.672	17.258
1 Research and development	004	0	0
2 Concessions, patents, licences, trademarks, software and other rights	005	0	0
3 Goodwill	006	0	0
4 Advances for the purchase of intangible assets	007	0	0
5 Intangible assets in preparation	800	0	0 17.258
6 Other intangible assets II TANGIBLE ASSETS (ADP 011 to 019)	009 010	18.672 54.543.750	55.240.578
1 Land	011	4.827.103	4.705.840
2 Buildings	012	1.016.359	1.004.261
3 Plant and equipment	013	44.864.956	45.846.060
4 Tools, working inventory and transportation assets 5 Biological assets	014	2.561.454	3.044.421
6 Advances for the purchase of tangible assets	015 016	488.268	0
7 Tangible assets in preparation	017	575.723	432.568
8 Other tangible assets	018	0	0
9 Investment property	019	209.887	207.428
III FIXED FINANCIAL ASSETS (ADP 021 to 030) 1 Investments in holdings (shares) of undertakings within the group	020 021	1.006.230 995.679	4.006.230 3.995.679
2 Investments in ribidings (shares) of undertakings within the group	021	993.079	3.993.079
3 Loans, deposits, etc. to undertakings within the group	023	0	0
Investments in holdings (shares) of companies linked by virtue of participating interests	024	10.551	10.551
5 Investment in other securities of companies linked by virtue of participating interests	025	0	0
6 Loans, deposits etc. to companies linked by virtue of participating interests	026	0	0
7 Investments in securities	027	0	0
8 Loans, deposits, etc. given	028	0	0
9 Other investments accounted for using the equity method	029	0	0
10 Other fixed financial assets IV RECEIVABLES (ADP 032 to 035)	030	91.715	91.744
1 Receivables from undertakings within the group	032	91.713	0
2 Receivables from companies linked by virtue of participating interests	033	0	0
3 Customer receivables	034	0	0
4 Other receivables	035	91.715	91.744
V DEFERRED TAX ASSETS	036	185.673	185.673
C) CURRENT ASSETS (ADP 038+046+053+063) I INVENTORIES (ADP 039 to 045)	037 038	41.896.402 936.803	61.620.218 1.059.775
1 Raw materials and consumables	039	935.938	1.059.775
2 Work in progress	040	0	0
3 Finished goods	041	0	0
4 Merchandise	042	0	0
5 Advances for inventories 6 Fixed assets held for sale	043 044	865	0
7 Biological assets	045	0	0
II RECEIVABLES (ADP 047 to 052)	046	23.068.645	28.964.223
1 Receivables from undertakings within the group	047	0	44.746
2 Receivables from companies linked by virtue of participating interests	048	0	0
3 Customer receivables	049	22.169.128	27.393.539
4 Receivables from employees and members of the undertaking	050	749	964
5 Receivables from government and other institutions 6 Other receivables	051 052	303.113 595.655	1.223.842 301.132
III CURRENT FINANCIAL ASSETS (ADP 054 to 062)	053	777.008	887.713
1 Investments in holdings (shares) of undertakings within the group	054	0	0
Investments in other securities of undertakings within the group Loans, deposits, etc. to undertakings within the group	055 056	206.594	209.394
4 Investments in holdings (shares) of companies linked by virtue of			
participating interests 5 Investment in other securities of companies linked by virtue of	057	0	0
participating interests 6 Loans, deposits etc. to companies linked by virtue of participating	058	0	0
interests	059	0	0
7 Investments in securities 8 Loans, deposits, etc. given	060 061	37.854	37.854 476.475
9 Other financial assets	061	483.380 49.180	476.475 163.990
IV CASH AT BANK AND IN HAND	063	17.113.946	30.708.507
D) PREPAID EXPENSES AND ACCRUED INCOME	064	129.583	138.207
E) TOTAL ASSETS (ADP 001+002+037+064)	065	97.872.025	121.299.908
OFF-BALANCE SHEET ITEMS	066	0	0

LIABILITIES			
A) CAPITAL AND RESERVES (ADP 068 to	067	73.687.130	79.094.260
070+076+077+083+086+089)			
I INITIAL (SUBSCRIBED) CAPITAL	068	22.417.251	22.417.251
III CAPITAL RESERVES III RESERVES FROM PROFIT (ADP 071+072-073+074+075)	069 070	11.731.516	11.731.516 5.201.058
1 Legal reserves	070	5.201.058 1.122.747	1.122.747
2 Reserves for treasury shares	071	1.181.838	1.181.838
3 Treasury shares and holdings (deductible item)	073	-141.524	-141.524
4 Statutory reserves	074	0	0
5 Other reserves	075	3.037.997	3.037.997
IV REVALUATION RESERVES	076	0	0
V FAIR VALUE RESERVES AND OTHER (ADP 078 to 082)	077	0	0
1 Financial assets at fair value through other comprehensive income	078	0	0
(i.e. available for sale)			
2 Cash flow hedge - effective portion	079	0	0
3 Hedge of a net investment in a foreign operation - effective portion 4 Other fair value reserves	080 081	0	0
5 Exchange differences arising from the translation of foreign	001	U	U
operations (consolidation)	082	0	0
VI RETAINED PROFIT OR LOSS BROUGHT FORWARD (ADP 084- 085)	083	24.050.376	34.337.305
1 Retained profit	084	24.050.376	34.337.305
2 Loss brought forward	085	0	0
VII PROFIT OR LOSS FOR THE BUSINESS YEAR (ADP 087-088)	086	10.286.929	5.407.130
1 Profit for the business year	087	10.286.929	5.407.130
2 Loss for the business year	088	0	0
VIII MINORITY (NON-CONTROLLING) INTEREST	089	0	0
B) PROVISIONS (ADP 091 to 096)	090	949.007	1.096.634
1 Provisions for pensions, termination benefits and similar obligations	091	745.092	1.059.300
2 Provisions for tax liabilities	092	0	0
3 Provisions for ongoing legal cases	093	203.915	37.334
4 Provisions for renewal of natural resources	094	0	0
5 Provisions for warranty obligations	095	0	0
6 Other provisions	096	0	0
C) LONG-TERM LIABILITIES (ADP 098 to 108)	097	17.888.446	17.888.446
1 Liabilities to undertakings within the group	098	0	0
2 Liabilities for loans, deposits, etc. of undertakings within the group	099	0	0
3 Liabilities to companies linked by virtue of participating interests 4 Liabilities for loans, deposits etc. of companies linked by virtue of	100	0	0
participating interests	101	0	0
5 Liabilities for loans, deposits etc.	102	0	0
o Elabilidas IOI IOAIIs, UEDOSIIS EIO.			
6 Liabilities to banks and other financial institutions	103	13.365.366	13.365.366
	103 104	13.365.366 47.500	13.365.366 47.500
6 Liabilities to banks and other financial institutions			47.500
6 Liabilities to banks and other financial institutions 7 Liabilities for advance payments	104	47.500	47.500 0
6 Liabilities to banks and other financial institutions 7 Liabilities for advance payments 8 Liabilities to suppliers 9 Liabilities for securities 10 Other long-term liabilities	104 105 106 107	47.500 0 0 4.475.580	
6 Liabilities to banks and other financial institutions 7 Liabilities for advance payments 8 Liabilities to suppliers 9 Liabilities for securities 10 Other long-term liabilities 11 Deferred tax liability	104 105 106 107 108	47.500 0 0 4.475.580 0	47.500 0 0 4.475.580 0
6 Liabilities to banks and other financial institutions 7 Liabilities for advance payments 8 Liabilities to suppliers 9 Liabilities for securities 10 Other long-term liabilities 11 Deferred tax liability D) SHORT-TERM LIABILITIES (ADP 110 to 123)	104 105 106 107 108 109	47.500 0 0 4.475.580 0 5.257.999	47.500 0 0 4.475.580 0 23.183.649
6 Liabilities to banks and other financial institutions 7 Liabilities for advance payments 8 Liabilities to suppliers 9 Liabilities for securities 10 Other long-term liabilities 11 Deferred tax liability	104 105 106 107 108	47.500 0 0 4.475.580 0	47.500 0 0 4.475.580 0
6 Liabilities to banks and other financial institutions 7 Liabilities for advance payments 8 Liabilities to suppliers 9 Liabilities for securities 10 Other long-term liabilities 11 Deferred tax liability D) SHORT-TERM LIABILITIES (ADP 110 to 123) 1 Liabilities to undertakings within the group 2 Liabilities for loans, deposits, etc. of undertakings within the group	104 105 106 107 108 109 110	47.500 0 0 4.475.580 0 5.257.999 316.620	47.500 0 0 4.475.580 0 23.183.649 491.796
6 Liabilities to banks and other financial institutions 7 Liabilities for advance payments 8 Liabilities to suppliers 9 Liabilities for securities 10 Other long-term liabilities 11 Deferred tax liability D) SHORT-TERM LIABILITIES (ADP 110 to 123) 1 Liabilities to undertakings within the group 2 Liabilities for loans, deposits, etc. of undertakings within the group 3 Liabilities to companies linked by virtue of participating interests	104 105 106 107 108 109 110	47.500 0 0 4.475.580 0 5.257.999 316.620	47.500 0 0 4.475.580 0 23.183.649 491.796
6 Liabilities to banks and other financial institutions 7 Liabilities for advance payments 8 Liabilities to suppliers 9 Liabilities for securities 10 Other long-term liabilities 11 Deferred tax liability D) SHORT-TERM LIABILITIES (ADP 110 to 123) 1 Liabilities to undertakings within the group 2 Liabilities for loans, deposits, etc. of undertakings within the group 3 Liabilities to companies linked by virtue of participating interests 4 Liabilities for loans, deposits etc. of companies linked by virtue of participating interests	104 105 106 107 108 109 110	47.500 0 0 4.475.580 0 5.257.999 316.620	47.500 0 0 4.475.580 0 23.183.649 491.796
6 Liabilities to banks and other financial institutions 7 Liabilities for advance payments 8 Liabilities to suppliers 9 Liabilities for securities 10 Other long-term liabilities 11 Deferred tax liability D) SHORT-TERM LIABILITIES (ADP 110 to 123) 1 Liabilities to undertakings within the group 2 Liabilities for loans, deposits, etc. of undertakings within the group 3 Liabilities to companies linked by virtue of participating interests 4 Liabilities for loans, deposits etc. of companies linked by virtue of participating interests 5 Liabilities for loans, deposits etc.	104 105 106 107 108 109 110 111 112 113	47.500 0 0 4.475.580 0 5.257.999 316.620 0 62.611	47.500 0 0 4.475.580 0 23.183.649 491.796 0 67.174
6 Liabilities to banks and other financial institutions 7 Liabilities for advance payments 8 Liabilities to suppliers 9 Liabilities for securities 10 Other long-term liabilities 11 Deferred tax liability D) SHORT-TERM LIABILITIES (ADP 110 to 123) 1 Liabilities to undertakings within the group 2 Liabilities for loans, deposits, etc. of undertakings within the group 3 Liabilities to companies linked by virtue of participating interests 4 Liabilities for loans, deposits etc. of companies linked by virtue of participating interests 5 Liabilities for loans, deposits etc. 6 Liabilities to banks and other financial institutions	104 105 106 107 108 109 110 111 112 113	47.500 0 0 4.475.580 0 5.257.999 316.620 0 62.611	47.500 0 0 4.475.580 0 23.183.649 491.796 0 67.174
6 Liabilities to banks and other financial institutions 7 Liabilities for advance payments 8 Liabilities to suppliers 9 Liabilities for securities 10 Other long-term liabilities 11 Deferred tax liability D) SHORT-TERM LIABILITIES (ADP 110 to 123) 1 Liabilities to undertakings within the group 2 Liabilities for loans, deposits, etc. of undertakings within the group 3 Liabilities to companies linked by virtue of participating interests 4 Liabilities for loans, deposits etc. of companies linked by virtue of participating interests 5 Liabilities for loans, deposits etc. 6 Liabilities to banks and other financial institutions 7 Liabilities for advance payments	104 105 106 107 108 109 110 111 112 113 114 115 116	47.500 0 0 4.475.580 0 5.257.999 316.620 0 62.611 0 0 1.994.738	47.500 0 0 4.475.580 0 23.183.649 491.796 0 67.174 0 0 5.997.369
6 Liabilities to banks and other financial institutions 7 Liabilities for advance payments 8 Liabilities to suppliers 9 Liabilities for securities 10 Other long-term liabilities 11 Deferred tax liability D) SHORT-TERM LIABILITIES (ADP 110 to 123) 1 Liabilities to undertakings within the group 2 Liabilities for loans, deposits, etc. of undertakings within the group 3 Liabilities to companies linked by virtue of participating interests 4 Liabilities for loans, deposits etc. of companies linked by virtue of participating interests 5 Liabilities for loans, deposits etc. 6 Liabilities to banks and other financial institutions 7 Liabilities for advance payments 8 Liabilities to suppliers	104 105 106 107 108 109 110 111 112 113 114 115 116	47.500 0 0 4.475.580 0 5.257.999 316.620 0 62.611 0 1.994.738 0 793.023	47.500 0 0 4.475.580 0 23.183.649 491.796 0 67.174
6 Liabilities to banks and other financial institutions 7 Liabilities for advance payments 8 Liabilities to suppliers 9 Liabilities for securities 10 Other long-term liabilities 11 Deferred tax liability D) SHORT-TERM LIABILITIES (ADP 110 to 123) 1 Liabilities to undertakings within the group 2 Liabilities for loans, deposits, etc. of undertakings within the group 3 Liabilities to companies linked by virtue of participating interests 4 Liabilities for loans, deposits etc. of companies linked by virtue of participating interests 5 Liabilities for loans, deposits etc. 6 Liabilities to banks and other financial institutions 7 Liabilities for advance payments 8 Liabilities to suppliers 9 Liabilities for securities	104 105 106 107 108 109 110 111 112 113 114 115 116 117	47.500 0 0 4.475.580 0 5.257.999 316.620 0 62.611 0 1.994.738 0 793.023	47.500 0 0 4.475.580 0 23.183.649 491.796 0 67.174 0 5.997.369 0 15.119.465
6 Liabilities to banks and other financial institutions 7 Liabilities for advance payments 8 Liabilities to suppliers 9 Liabilities for securities 10 Other long-term liabilities 11 Deferred tax liability D) SHORT-TERM LIABILITIES (ADP 110 to 123) 1 Liabilities to undertakings within the group 2 Liabilities for loans, deposits, etc. of undertakings within the group 3 Liabilities to companies linked by virtue of participating interests 4 Liabilities for loans, deposits etc. of companies linked by virtue of participating interests 5 Liabilities for loans, deposits etc. 6 Liabilities for loans, deposits etc. 6 Liabilities to banks and other financial institutions 7 Liabilities for advance payments 8 Liabilities to suppliers 9 Liabilities for securities 10 Liabilities to employees	104 105 106 107 108 109 110 111 112 113 114 115 116 117 118	47.500 0 4.475.580 0 5.257.999 316.620 0 62.611 0 1.994.738 0 793.023 0 524.549	47.500 0 0 4.475.580 0 23.183.649 491.796 0 67.174 0 5.997.369 0 15.119.465 0 562.229
6 Liabilities to banks and other financial institutions 7 Liabilities for advance payments 8 Liabilities to suppliers 9 Liabilities for securities 10 Other long-term liabilities 11 Deferred tax liability D) SHORT-TERM LIABILITIES (ADP 110 to 123) 1 Liabilities to undertakings within the group 2 Liabilities for loans, deposits, etc. of undertakings within the group 3 Liabilities to companies linked by virtue of participating interests 4 Liabilities for loans, deposits etc. of companies linked by virtue of participating interests 5 Liabilities for loans, deposits etc. 6 Liabilities for loans, deposits etc. 6 Liabilities to banks and other financial institutions 7 Liabilities for advance payments 8 Liabilities to suppliers 9 Liabilities for securities 10 Liabilities to employees 11 Taxes, contributions and similar liabilities	104 105 106 107 108 109 110 111 112 113 114 115 116 117 118 119	47.500 0 0 4.475.580 0 5.257.999 316.620 0 62.611 0 0 1.994.738 0 793.023 0 524.549 903.350	47.500 0 0 4.475.580 0 23.183.649 491.796 0 67.174 0 5.997.369 0 15.119.465 0 562.229 336.895
6 Liabilities to banks and other financial institutions 7 Liabilities for advance payments 8 Liabilities to suppliers 9 Liabilities for securities 10 Other long-term liabilities 11 Deferred tax liability D) SHORT-TERM LIABILITIES (ADP 110 to 123) 1 Liabilities to undertakings within the group 2 Liabilities for loans, deposits, etc. of undertakings within the group 3 Liabilities to companies linked by virtue of participating interests 4 Liabilities for loans, deposits etc. of companies linked by virtue of participating interests 5 Liabilities for loans, deposits etc. 6 Liabilities for loans, deposits etc. 6 Liabilities for loans, and other financial institutions 7 Liabilities for advance payments 8 Liabilities to suppliers 9 Liabilities for securities 10 Liabilities to employees 11 Taxes, contributions and similar liabilities 12 Liabilities arising from the share in the result	104 105 106 107 108 109 110 111 112 113 114 115 116 117 118 119 120	47.500 0 0 4.475.580 0 5.257.999 316.620 0 62.611 0 0 1.994.738 0 793.023 0 524.549 903.350	47.500 0 0 4.475.580 0 23.183.649 491.796 0 67.174 0 5.997.369 0 15.119.465 0 562.229 336.895
6 Liabilities to banks and other financial institutions 7 Liabilities for advance payments 8 Liabilities to suppliers 9 Liabilities for securities 10 Other long-term liabilities 11 Deferred tax liability D) SHORT-TERM LIABILITIES (ADP 110 to 123) 1 Liabilities to undertakings within the group 2 Liabilities for loans, deposits, etc. of undertakings within the group 3 Liabilities to companies linked by virtue of participating interests 4 Liabilities for loans, deposits etc. of companies linked by virtue of participating interests 5 Liabilities for loans, deposits etc. 6 Liabilities for loans, deposits etc. 6 Liabilities to banks and other financial institutions 7 Liabilities for advance payments 8 Liabilities to suppliers 9 Liabilities for securities 10 Liabilities to employees 11 Taxes, contributions and similar liabilities	104 105 106 107 108 109 110 111 112 113 114 115 116 117 118 119 120	47.500 0 0 4.475.580 0 5.257.999 316.620 0 62.611 0 0 1.994.738 0 793.023 0 524.549 903.350 0	47.500 0 0 4.475.580 0 23.183.649 491.796 0 67.174 0 5.997.369 0 15.119.465 0 562.229 336.895 0 0
6 Liabilities to banks and other financial institutions 7 Liabilities for advance payments 8 Liabilities to suppliers 9 Liabilities for securities 10 Other long-term liabilities 11 Deferred tax liability D) SHORT-TERM LIABILITIES (ADP 110 to 123) 1 Liabilities to undertakings within the group 2 Liabilities for loans, deposits, etc. of undertakings within the group 3 Liabilities to companies linked by virtue of participating interests 4 Liabilities for loans, deposits etc. of companies linked by virtue of participating interests 5 Liabilities for loans, deposits etc. 6 Liabilities for loans, deposits etc. 7 Liabilities for advance payments 8 Liabilities for advance payments 8 Liabilities for securities 10 Liabilities to employees 11 Taxes, contributions and similar liabilities 12 Liabilities arising from the share in the result 13 Liabilities arising from fixed assets held for sale	104 105 106 107 108 109 110 111 112 113 114 115 116 117 118 119 120	47.500 0 0 4.475.580 0 5.257.999 316.620 0 62.611 0 0 1.994.738 0 793.023 0 524.549 903.350	47.500 0 0 4.475.580 0 23.183.649 491.796 0 67.174 0 5.997.369 0 15.119.465 0 562.229 336.895 0 608.721
6 Liabilities to banks and other financial institutions 7 Liabilities for advance payments 8 Liabilities to suppliers 9 Liabilities for securities 10 Other long-term liabilities 11 Deferred tax liability D) SHORT-TERM LIABILITIES (ADP 110 to 123) 1 Liabilities to undertakings within the group 2 Liabilities for loans, deposits, etc. of undertakings within the group 3 Liabilities to companies linked by virtue of participating interests 4 Liabilities for loans, deposits etc. of companies linked by virtue of participating interests 5 Liabilities for loans, deposits etc. 6 Liabilities for loans, deposits etc. 6 Liabilities for advance payments 8 Liabilities for advance payments 8 Liabilities for securities 10 Liabilities for securities 11 Taxes, contributions and similar liabilities 12 Liabilities arising from the share in the result 13 Liabilities arising from fixed assets held for sale 14 Other short-term liabilities E) ACCRUALS AND DEFERRED INCOME	104 105 106 107 108 109 110 111 112 113 114 115 116 117 118 119 120 121 122	47.500 0 0 4.475.580 0 5.257.999 316.620 0 62.611 0 1.994.738 0 793.023 0 524.549 903.350 0 663.108 89.443	47.500 0 0 4.475.580 0 23.183.649 491.796 0 67.174 0 5.997.369 0 15.119.465 0 562.229 336.895 0 608.721
6 Liabilities to banks and other financial institutions 7 Liabilities for advance payments 8 Liabilities to suppliers 9 Liabilities for securities 10 Other long-term liabilities 11 Deferred tax liability D) SHORT-TERM LIABILITIES (ADP 110 to 123) 1 Liabilities to undertakings within the group 2 Liabilities for loans, deposits, etc. of undertakings within the group 3 Liabilities to companies linked by virtue of participating interests 4 Liabilities for loans, deposits etc. of companies linked by virtue of participating interests 5 Liabilities for loans, deposits etc. 6 Liabilities for loans, deposits etc. 6 Liabilities to banks and other financial institutions 7 Liabilities for advance payments 8 Liabilities to suppliers 9 Liabilities to suppliers 9 Liabilities to employees 11 Taxes, contributions and similar liabilities 12 Liabilities arising from the share in the result 13 Liabilities arising from fixed assets held for sale 14 Other short-term liabilities	104 105 106 107 108 109 110 111 112 113 114 115 116 117 118 119 120 121 122	47.500 0 0 4.475.580 0 5.257.999 316.620 0 62.611 0 1.994.738 0 793.023 0 524.549 903.350 0 663.108	47.500 0 0 4.475.580 0 23.183.649 491.796 0 67.174 0 5.997.369 0 15.119.465 0 562.229 336.895 0 608.721

Submitter: Luka Ploče d.d.									
Item	ADP code	Same period of th	ne previous year	Current	Current period				
		Cumulative	Quarter	Cumulative	Quarter				
I OPERATING INCOME (ADP 002 to 006)	001	3 32.619.942	10.313.933	58.658.182	6 35.912.555				
1 Income from sales with undertakings within the group	001	128.368	15.087	63.987	51.792				
2 Income from sales (outside group)	002	31.854.886	9.977.684	58.374.006	35.682.717				
3 Income from the use of own products, goods and services	003	87.715	44.792	73.507	37.772				
4 Other operating income with undertakings within the group	005	0	0	0	0				
5 Other operating income (outside the group)	006	548.973	276.370	146.682	140.274				
II OPERATING EXPENSES (ADP 08+009+013+017+018+019+022+029)	007	24.860.622	6.367.330	52.547.152	32.597.323				
,			0.007.000	02.017.102	02:007:020				
1 Changes in inventories of work in progress and finished goods 2 Material costs (ADP 010 to 012)	008	18.388.273	2.621.070	45.469.419	28.782.760				
a) Costs of raw materials and consumables	010	2.573.746	1.371.079	1.841.014	855.011				
b) Costs of goods sold	011	13.451.652	0	40.611.077	26.159.735				
c) Other external costs	012	2.362.875	1.249.991	3.017.328	1.768.014				
3 Staff costs (ADP 014 to 016)	013	4.154.061	2.232.905	4.331.232	2.251.375				
a) Net salaries and wages	014	2.631.580	1.417.969	2.748.856	1.419.352				
b) Tax and contributions from salary costs	015	995.444	536.204	1.022.252	540.373				
c) Contributions on salaries	016	527.037	278.732	560.124	291.650				
4 Depreciation	017	1.135.680	577.169	1.523.834	776.914				
5 Other costs	018	682.608	436.186	722.667	286.274				
6 Value adjustments (ADP 020+021)	019	0	0	0	0				
a) fixed assets other than financial assets	020	0	0	0	0				
b) current assets other than financial assets	021	0	0	0	0				
7 Provisions (ADP 023 to 028)	022	500.000	500.000	500.000	500.000				
a) Provisions for pensions, termination benefits and similar obligations	023	500.000	500.000	500.000	500.000				
b) Provisions for tax liabilities c) Provisions for ongoing legal cases	024 025	0	0	0	0				
d) Provisions for renewal of natural resources	025	0	0	0	0				
e) Provisions for warranty obligations	027	0	0	0	0				
f) Other provisions	028	0	0	0	0				
8 Other operating expenses	029	0	0	0	0				
III FINANCIAL INCOME (ADP 031 to 040)	030	104.388	99.289	30.611	27.614				
1 Income from investments in holdings (shares) of undertakings within	004								
the group	031	0	0	0	0				
2 Income from investments in holdings (shares) of companies linked by virtue of participating interests	032	0	0	0	0				
3 Income from other long-term financial investment and loans granted to	033	0	0	0	0				
undertakings within the group	033	U	U	U	U				
4 Other interest income from operations with undertakings within the group	034	3.389	1.704	3.348	1.674				
5 Exchange rate differences and other financial income from operations with undertakings within the group	035	0	0	0	0				
6 Income from other long-term financial investments and loans	036	0	0	0	0				
7 Other interest income	037	9.975	9.166	9.315	9.174				
8 Exchange rate differences and other financial income	038	89.420	86.815	16.184	15.002				
9 Unrealised gains (income) from financial assets	039	0	0	0	0				
10 Other financial income	040	1.604	1.604	1.764	1.764				
IV FINANCIAL EXPENSES (ADP 042 to 048)	041	715.908	233.806	734.511	296.603				
Interest expenses and similar expenses with undertakings within the group	042	0	0	0	0				
2 Exchange rate differences and other expenses from operations with	043	0	0	0	0				
undertakings within the group 3 Interest expenses and similar expenses		0.40.040	457.770	004.045	470 700				
4 Exchange rate differences and other expenses	044 045	340.013 375.895	157.772 76.034	381.215 353.296	179.730 116.873				
5 Unrealised losses (expenses) from financial assets	046	373.093	70.034	333.290	110.073				
6 Value adjustments of financial assets (net)	047	0	0	0	0				
7 Other financial expenses	048	0	0	0	0				
V SHARE IN PROFIT FROM UNDERTAKINGS LINKED BY VRITUE		0	0	0	0				
OF PARTICIPATING INTERESTS	049		0		U				
VI SHARE IN PROFIT FROM JOINT VENTURES	050	0	0	0	0				
VII SHARE IN LOSS OF COMPANIES LINKED BY VIRTUE OF	051	0	0	0	0				
PARTICIPATING INTEREST VIII SHARE IN LOSS OF JOINT VENTURES	052	0	0	0	0				
IX TOTAL INCOME (ADP 001+030+049 +050)	052	32.724.330	10.413.222	58.688.793	35.940.169				
X TOTAL EXPENDITURE (ADP 007+041+051 + 052)	053	25.576.530	6.601.136	53.281.663	32.893.926				
XI PRE-TAX PROFIT OR LOSS (ADP 053-054)	055	7.147.800	3.812.086	5.407.130	3.046.243				
1 Pre-tax profit (ADP 053-054)	056	7.147.800	3.812.086	5.407.130	3.046.243				
2 Pre-tax loss (ADP 054-053)	057	0	0	0	0				
XII INCOME TAX	058	0	0	0	0				
XIII PROFIT OR LOSS FOR THE PERIOD (ADP 055-059)	059	7.147.800	3.812.086	5.407.130	3.046.243				
1 Profit for the period (ADP 055-059)	060	7.147.800	3.812.086	5.407.130	3.046.243				
2 Loss for the period (ADP 059-055)	061	0	0	0	0				
DISCONTINUED OPERATIONS (to be filled in by undertakings subject	to IFRS only	y with discontinued	operations)						
XIV PRE-TAX PROFIT OR LOSS OF DISCONTINUED OPERATIONS	062	0	0	0	0				
(ADP 063-064) 1 Pre-tax profit from discontinued operations	063	0	0	0	0				
2 Pre-tax loss on discontinued operations	063	0	0	0					
			0	0					

XV INCOME TAX OF DISCONTINUED OPERATIONS	065	0	0	0	0
1 Discontinued operations profit for the period (ADP 062-065)	066	0	0	0	0
2 Discontinued operations loss for the period (ADP 065-062)	067	0	0	0	0
TOTAL OPERATIONS (to be filled in only by undertakings subject to IF		continued operatio			
XVI PRE-TAX PROFIT OR LOSS (ADP 055-+062)	068	0	0	0	0
1 Pre-tax profit (ADP 068)	069	0	0	-	0
2 Pre-tax loss (ADP 068)	070	0	0	0	0
XVII INCOME TAX (ADP 058+065)	071	0	0	0	0
XVIII PROFIT OR LOSS FOR THE PERIOD (ADP 068-071)	072	0	0	0	0
1 Profit for the period (ADP 068-071)	073	0	0	0	0
2 Loss for the period (ADP 071-068)	074	0	0	0	0
APPENDIX to the P&L (to be filled in by undertakings that draw up con			<u> </u>		0
XIX PROFIT OR LOSS FOR THE PERIOD (ADP 076+077) 1 Attributable to owners of the parent	075	0	0		0
2 Attributable to owners of the parent 2 Attributable to minority (non-controlling) interest	076 077	0	0	0	0
STATEMENT OF OTHER COMPRHENSIVE INCOME (to be filled in by u		v	U	U	U
I PROFIT OR LOSS FOR THE PERIOD	078	7.147.800	3.812.086	5.407.130	3.046.243
II OTHER COMPREHENSIVE INCOME/LOSS BEFORE TAX	070	7.147.000	3.012.000	3.407.130	3.040.243
(ADP 80+ 87)	079	0	0	0	0
III Items that will not be reclassified to profit or loss (ADP 081 to 085)	080	0	0	0	0
1 Changes in revaluation reserves of fixed tangible and intangible assets	081	0	0	0	0
2 Gains or losses from subsequent measurement of equity instruments at fair value through other comprehensive income	082	0	0	0	0
3 Fair value changes of financial liabilities at fair value through statement of profit or loss, attributable to changes in their credit risk	083	0	0	0	0
4 Actuarial gains/losses on the defined benefit obligation	084	0	0	0	0
5 Other items that will not be reclassified	085	0	0	0	0
6 Income tax relating to items that will not be reclassified	086	0	0	0	0
IV Items that may be reclassified to profit or loss (ADP 088 to 095)	087	0	0	0	0
1 Exchange rate differences from translation of foreign operations	088	0	0	0	0
2 Gains or losses from subsequent measurement of debt securities at fair value through other comprehensive income	089	0	0	0	0
3 Profit or loss arising from effective cash flow hedging	090	0	0	0	0
4 Profit or loss arising from effective hedge of a net investment in a foreign operation	091	0	0	0	0
5 Share in other comprehensive income/loss of companies linked by virtue of participating interests	092	0	0	0	0
6 Changes in fair value of the time value of option	093	0	0	0	0
7 Changes in fair value of forward elements of forward contracts	094	0	0	0	0
8 Other items that may be reclassified to profit or loss	095	0	0	0	0
9 Income tax relating to items that may be reclassified to profit or loss	096	0	0	0	0
V NET OTHER COMPREHENSIVE INCOME OR LOSS (ADP 080+087- 086 - 096)	097	0	0	0	0
VI COMPREHENSIVE INCOME OR LOSS FOR THE PERIOD (ADP 078+097)	098	7.147.800	3.812.086	5.407.130	3.046.243
APPENDIX to the Statement on comprehensive income (to be filled in I	by undertaki	ings that draw up c	onsolidated statem	ents)	
VI COMPREHENSIVE INCOME OR LOSS FOR THE PERIOD (ADP 100+101)	099	0	0	0	0
1 Attributable to owners of the parent	100	0	0	0	0
2 Attributable to minority (non-controlling) interest	101	0	0		0
to minority (non-controlling) interest			0	<u> </u>	0

STATEMENT OF CASH FLOWS - indirect method for the period 01.01.2024 to 30.06.2024

for the period 01.01.2024 to	30.06.2024	ı	in EUR
Submitter: Luka Ploče d.d.	ADP	Same period of the	
Item	code	previous year	Current period
1	2	3	4
Cash flow from operating activities 1 Pre-tax profit	001	7.147.800	5.407.130
2 Adjustments (ADP 003 to 010):	001	1.507.474	2.100.558
a) Depreciation	003	1.135.681	1.523.834
b) Gains and losses from sale and value adjustment of fixed tangible and intangible assets	004	-14.540	-104.272
c) Gains and losses from sale and unrealised gains and losses and value adjustment of financial assets	005	0	0
d) Interest and dividend income	006	-13.364	-14.427
e) Interest expenses	007	340.013	381.215
f) Provisions	800	75.287	314.208
g) Exchange rate differences (unrealised)	009	-15.603	0
h) Other adjustments for non-cash transactions and unrealised gains and losses	010	0	0
I Cash flow increase or decrease before changes in working capital (ADP 001+002)	011	8.655.274	7.507.688
3 Changes in the working capital (ADP 013 to 016)	012	6.622.064	9.161.854
a) Increase or decrease in short-term liabilities	013	-4.430	14.547.078
b) Increase or decrease in short-term receivables	014	6.636.384	-5.269.158
c) Increase or decrease in inventories d) Other increase or decrease in working capital	015	7.177	-122.971
II Cash from operations (ADP 011+012)	016 017	-17.067 15.277.338	6.905 16.669.542
4 Interest paid	017	-340.013	-381.215
5 Income tax paid	019	-5.878.598	-1.576.486
A) NET CASH FLOW FROM OPERATING ACTIVITIES (ADP 017 to 019)	020	9.058.727	14.711.841
Cash flow from investment activities			
1 Cash receipts from sales of fixed tangible and intangible assets	021	80.423	35.600
2 Cash receipts from sales of financial instruments	022	0	0
3 Interest received	023	13.364	12.663
4 Dividends received	024	0	1.764
5 Cash receipts from repayment of loans and deposits	025	0	0
6 Other cash receipts from investment activities III Total cash receipts from investment activities (ADP 021 to 026)	026 027	1.455.821	50.027
Cash payments for the purchase of fixed tangible and intangible assets	028	-3.328.998	-1.922.023
2 Cash payments for the acquisition of financial instruments	029	0	0
3 Cash payments for loans and deposits for the period	030	0	-2.800
4 Acquisition of a subsidiary, net of cash acquired	031	0	-3.000.000
5 Other cash payments from investment activities	032	0	0
IV Total cash payments from investment activities (ADP 028 to 032)	033	-3.328.998	-4.924.823
B) NET CASH FLOW FROM INVESTMENT ACTIVITIES (ADP 027 +033)	034	-1.779.390	-4.874.796
Cash flow from financing activities		<u> </u>	
1 Cash receipts from the increase in initial (subscribed) capital	035	0	0
2 Cash receipts from the issue of equity financial instruments and debt financial instruments	036	0	0
3 Cash receipts from credit principals, loans and other borrowings	037	10.000.000	5.000.000
4 Other cash receipts from financing activities	038	10.000.000	3.000.000
V Total cash receipts from financing activities (ADP 035 to 038)	039	10.000.000	5.000.000
Cash payments for the repayment of credit principals, loans and other borrowings and debt financial instruments	040	-14.997.370	-997.369
2 Cash payments for dividends	041	0	0
3 Cash payments for finance lease	042	0	0
4 Cash payments for the redemption of treasury shares and decrease in	043	0	0
initial (subscribed) capital 5 Other cash payments from financing activities	044	-246.755	-245.115
VI Total cash payments from financing activities (ADP 040 to 044)	045	-15.244.125	-1.242.484
, , , , , , , , , , , , , , , , , , , ,			
C) NET CASH FLOW FROM FINANCING ACTIVITIES (ADP 039 +045)	046	-5.244.125	3.757.516
Unrealised exchange rate differences in respect of cash and cash equivalents	047	0	0
D) NET INCREASE OR DECREASE IN CASH FLOWS (ADP 020+034+046+047)	048	2.035.212	13.594.561
E) CASH AND CASH EQUIVALENTS AT THE BEGINNING OF THE PERIOD	049	4.490.474	17.113.946
F) CASH AND CASH EQUIVALENTS AT THE END OF THE PERIOD(ADP 048+049)	050	6.525.686	30.708.507

for the period from 01.01.24 to	30.06.24								Attributable to ow	ers of the parent								in EUR	
									Attributable to ow	Caincelus of									
										financial assets		Hedge of a net		Exchange rate					Total capital and
Item	ADP code		Capital reserves	Logal reconver	Reserves for treasury shares	Treasury shares and holdings (deductible item)	Statuton, recense	o Other receptes		through other	Cash flow hedge - effective portion	Hedge of a net investment in a foreign operation - effective portion	Other fair value reserves	differences from	Retained profit /		Total attributable to owners of the parent	controlling)	Total capital and reserves
		capital	Capital leselves	Legal reserves	treasury shares	(deductible item)	Statutory reserve	s Other reserves		comprehensive	effective portion	foreign operation -		translation of	Retained profit / loss brought forward	Profit/loss for the business year	parent	interest	
										for sale)		errective portion		toreign operations					
													14	 	16	17	18 (3 to 6 - 7		20 (18+19)
1	2	3	4	5	6	7	8	9	10	11	12	13	14	15	16	17	18 (3 to 6 - 7 + 8 to 17)	19	20 (18+19)
Previous period			,			1	1	, ,					1		,				
1 Balance on the first day of the previous business year	01 02	22.454.947	11.693.820	1.122.747	7 1.181.838	141.524		0 3.037.997	0		0	0 0		0 0	17.440.426	6.609.950	63.400.201	0	63.400.201
2 Changes in accounting policies 3 Correction of errors	03	0	0		0	0		0 0	0)) (0 0	0	0	0	0	0
4 Balance on the first day of the previous business year (restated) (ADP 01 to		U	U	,	,	0		0 0	U					0	0	0	U	U	U
03)	04	22.454.947	11.693.820	1.122.747	7 1.181.838	141.524		0 3.037.997	0		0	0		0	17.440.426	6.609.950	63.400.201	0	63.400.201
5 Profit/loss of the period	05	0	0	(0	0		0 0	0		0	0 0		0 0	0	10.286.929	10.286.929	0	10.286.929
6 Exchange rate differences from translation of foreign operations	06	0	0	(0	0		0 0	0		9	0 (1	0 0	0	0	0	0	0
7 Changes in revaluation reserves of fixed tangible and intangible assets	07	0	0		0	0		0 0	0		1	n (0	0	0	0	0	0
	••	, i	ď		,	ĭ		· ·						,		· ·	ŭ		
8 Gains or losses from subsequent measurement of financial assets at fair value	08	0	0) 0	0		0 0	0		n	n (0	0	0	0	0	0
through other comprehensive income (available for sale)														-	•		_		
9 Profit or loss arising from effective cash flow hedge	09	0	0		0	0		0 0	0		0	0 (1	0 0	0	0	0	0	0
10 Profit or loss arising from effective hedge of a net investment in a foreign operation	10	0	0	(0	0		0 0	0		0	0		0 0	0	0	0	0	0
11 Share in other comprehensive income/loss of companies linked by virtue of participating interests	11	0	0	() 0	0		0 0	0		0	0 0		0 0	0	0	0	0	0
12 Actuarial gains/losses on the defined benefit obligation	12	0	0	(0	0		0 0	0		0	0 0		0 0	0	0	0	0	0
13 Other changes in equity unrelated to owners	13	-37.696	37.696	(0	0		0 0	0)	0 0		0 0	0	0	0	0	0
14 Tax on transactions recognised directly in equity	14	0	0	() 0	0		0 0	0)) (0 0	0	0	0	0	0
15 Decrease in initial (subscribed) capital (other than arising from the pre-	15	_	_			_								_	_		_		
bankruptcy settlement procedure or from the reinvestment of profit)	15	0	0	(0	0		0	0		9	9	'	0	0	0	0	0	0
16 Decrease in initial (subscribed) capital arising from the pre-bankruptcy settlement																			
procedure	16	0	0	(0	0		0	0		9		1 '	0	0	0	0	0	0
17 Decrease in initial (subscribed) capital arising from the reinur-trt-fft	47		_			_													
17 Decrease in initial (subscribed) capital arising from the reinvestment of profit	17	0	0		1 0	°		0	0				l'	0	0	0	0	0	0
18 Redemption of treasury shares/holdings	18	0	0	(0	0		0 0	0		0	0 0		0 0	0	0	0	0	0
19 Payments from members/shareholders	19	0	0	(0	0		0 0	0		0	0 0	-	0 0	0	0	0	0	0
20 Payment of share in profit/dividend	20	0	0	(0	0		0 0	0		0	0 0		0 0	0 000 050	0 000 050	0	0	0
21 Other distributions and payments to members/shareholders 22 Transfer to reserves according to the annual schedule	21 22	0	0		0	0		0 0	0)) (0 0	6.609.950	-6.609.950	0	0	0
23 Increase in reserves according to the arrital scriedule 23 Increase in reserves arising from the pre-bankruptcy settlement procedure	23	0	0		0	0		0 0	0		1) (0 0	0	0	0	0	0
24 Balance on the last day of the previous business year reporting period (ADP		00.447.054	11.731.516		7 1.181.838	141.524		0 3.037.997							24.050.376	10.286.929	73.687.130		70.007.400
04 to 23)	24	22.417.251	1 1 1	1.122.747	7 1.181.838	141.524		0 3.037.997	0			0		0	24.050.376	10.286.929	73.687.130	0	73.687.130
APPENDIX TO THE STATEMENT OF CHANGES IN EQUITY (to be filled in by under	ertakings th	at draw up financial stat	tements in accordance	e with the IFRS)			1												
I OTHER COMPREHENSIVE INCOME OF THE PREVIOUS PERIOD, NET OF	25	-37.696	37.696	,										0		0	0		0
TAX (ADP 06 to 14)	25	-37.696	37.696		, ,	U		0	U		J			U	U	U	U	U	U
II COMPREHENSIVE INCOME OR LOSS FOR THE PREVIOUS PERIOD (ADP																			
05+25)	26	-37.696	37.696	(0	0		0	0		0	0		0	0	10.286.929	10.286.929	0	10.286.929
III TRANSACTIONS WITH OWNERS IN THE PREVIOUS PERIOD RECOGNISED DIRECTLY IN EQUITY (ADP 15 to 23)	27	0	0	(0	0		0 0	0		0	0		0	6.609.950	-6.609.950	0	0	0
Current period 1 Balance on the first day of the current business year	28	22.417.251	11.731.516	1.122.747	1.181.838	141.524	ı	0 3.037.997	0		1	ol c	1 .	ol o	24.050.376	10.286.929	73.687.130	0	73.687.130
2 Changes in accounting policies	29	0	0	1.122.14	0 0	0		0 0.007.007	0		0) (0 0	24.000.070	0.200.020	0.007.100	0	0
3 Correction of errors	30	0	0		0	0		0 0	0		0	0 0		0 0	0	0	0	0	0
4 Balance on the first day of the current business year (restated) (AOP 28 to 30)	31	22.417.251	11.731.516	1.122.747	7 1.181.838	141.524		0 3.037.997	0						24.050.376	10.286.929	73.687.130	0	73.687.130
		22.417.251	11./31.516	1.122.741	1.181.838	141.524		0 3.037.997	U		J			0	24.050.376			U	
5 Profit/loss of the period	32	0	0	(0	0		0 0	0		0	0 0		0 0	0	5.407.130	5.407.130	0	5.407.130
6 Exchange rate differences from translation of foreign operations	33	0	0	(0	0		0 0	0		0	0 0	- '	0 0	0	0	0	0	0
7 Changes in revaluation reserves of fixed tangible and intangible assets	34	0	0	(0	0		0 0	0)	0 0		0 0	0	0	0	0	0
8 Gains or losses from subsequent measurement of financial assets at fair value																			
through other comprehensive income (available for sale)	35	0	0	(0	0		0 0	0)	0 0	1	0	0	0	0	0	0
9 Profit or loss arising from effective cash flow hedge	36	0	0	(0	0		0 0	0		0	0 0		0 0	0	0	0	0	0
					1														
10 Profit or loss arising from effective hedge of a net investment in a foreign operation	37	0	0	(0 0	0		0 0	0		0	0	1	0	0	0	0	0	0
11 Share in other comprehensive income/loss of companies linked by virtue of													1		1				
participating interests	38	0	0	(, 0	0		0	0			9	'	0	0	0	0	0	0
12 Actuarial gains/losses on the defined benefit obligation	39	0	0) 0	0		0 0	0		0	0 0	-	0 0	0	0	0	0	0
13 Other changes in equity unrelated to owners 14 Tax on transactions recognised directly in equity	40			(0	0		0 0	0		0	0		0 0	0	0	0	0	0
15 Decrease in initial (subscribed) capital (other than arising from the pre-	41	0	0	· ·	J. U	U		0 0	U		,		'	U U	U	U	U	U	U
bankruptcy settlement procedure or from the reinvestment of profit)	42	0	0	(0	0		0 0	0		0	0		0	0	0	0	0	0
16 Decrease in initial (subscribed) capital arising from the pre-bankruptcy settlement			_														_		_
procedure	43	0	0	(0	0		0	0		9	9	'	0	0	0	0	0	0
17 Decrease in initial (subscribed) capital arising from the reinvestment of profit	44	0	0	-	0	0		0 0	0		0) (0 0	0	0	0	0	0
18 Redemption of treasury shares/holdings	45					+ · · ·										-			
18 Redemption of treasury snares/notdings 19 Payments from members/shareholders	45 46	0	0			0		0	0		1	1 .	1	0	0	0	0	0	0
20 Payment of share in profit/dividend	46	0	0) 0	0		0 0	0		0	0 0		0 0	0	0	0	0	0
21 Other distributions and payments to members/shareholders	48	0	0		0	0		0 0	0					0 0	10.286.929	-10.286.929	0	0	0
22 Carryforward per annual plane	49	0	0		0	0		0 0	0)	0 0		0 0	0	0	0	0	0
23 Increase in reserves arising from the pre-bankruptcy settlement procedure	50	0	0	(0	0		0 0	0		0	0 0		0 0	0	0	0	0	0
24 Balance on the last day of the current business year reporting period (ADP	51	22.417.251	11.731.516	1.122.747	7 1.181.838	141.524		0 3.037.997	0		0	0		0	34.337.305	5.407.130	79.094.260	0	79.094.260
31 to 50)					1.131.030	141.024		0.007.887				<u> </u>		· ·	U-1.007.000	0.407.100	10.004.200		10.004.200
APPENDIX TO THE STATEMENT OF CHANGES IN EQUITY (to be filled in by under	ertakings th	at draw up financial stat	tements in accordanc	e with the IFRS)	1		1	1			1	1	1	1	1				
I OTHER COMPREHENSIVE INCOME FOR THE CURRENT PERIOD, NET OF	52	0	0		0	0		0 0	0		0	0		0 0	0	0	0	0	0
TAX (ADP 33 to 41)																			
II COMPREHENSIVE INCOME OR LOSS FOR THE CURRENT PERIOD (ADP 32	53	0	0			0		0	0		0			0	0	5.407.130	5.407.130	0	5.407.130
do 52)	33	U	U					-				,		-		3.407.130	3.407.130		3,407,130
III TRANSACTIONS WITH OWNERS IN THE CURRENT PERIOD RECOGNISED	54		^	,										0	10.286.929	-10.286.929	^		
DIRECTLY IN EQUITY (ADP 42 to 50)			U		1				U			1			10.200.929	10.200.829	U	U	U

(drawn up for quarterly reporting periods)									
Name of the issuer: Luka Ploče d.d									
Personal identification number (OIB): <u>51228874907</u>									
Reporting period: 01.01.202430.06.2024.									

NOTES TO FINANCIAL STATEMENTS - TFI

Notes to financial statements for quarterly periods include:

- a) explanation of business events relevant to understanding changes in the statement of financial position and financial performance for the reporting semi-annual period of the issuer with respect to the last business year: information is provided regarding these events and relevant information published in the last annual financial statement is updated (items 15 to 15C IAS 34 Interim financial reporting)
- b) information on the access to the latest annual financial statements, for the purpose of understanding information published in the notes to financial statements drawn up for the semi-annual reporting period
- c) a statement explaining that the same accounting policies are applied while drawing up financial statements for the semi-annual reporting period as in the latest annual financial statements or, in the case where the accounting policies have changed, a description of the nature and effect of the changes (item 16.A (a) IAS 34 Interim financial reporting)
- d) a description of the financial performance in the case of the issuer whose business is seasonal (items 37 and 38 IAS 34 Interim financial reporting)
- e) other comments prescribed by IAS 34 Interim financial reporting
- f) in the notes to quarterly periods financial statements, in addition to the information stated above, information in respect of the following matters shall be disclosed:
- 1. undertaking's name, registered office (address), legal form, country of establishment, entity's registration number and, if applicable, the indication whether the undertaking is undergoing liquidation, bankruptcy proceedings, shortened termination proceedings or extraordinary administration
- 2. adopted accounting policies (only an indication of whether there has been a change from the previous period)
- 3. the total amount of any financial commitments, guarantees or contingencies that are not included in the balance sheet, and an indication of the nature and form of any valuable security which has been provided; any commitments concerning pensions of the undertaking within the group or company linked by virtue of participating interest shall be disclosed separately
- 4. the amount and nature of individual items of income or expenditure which are of exceptional size or incidence
- 5. amounts owed by the undertaking and falling due after more than five years, as well as the total debts of the undertaking covered by valuable security furnished by the undertaking, specifying the type and form of security
- 6. average number of employees during the financial year
- 7. where, in accordance with the regulations, the undertaking capitalised on the cost of salaries in part or in full, information on the amount of the total cost of employees during the year broken down into the amount directly debiting the costs of the period and the amount capitalised on the value of the assets during the period, showing separately the total amount of net salaries and the amount of taxes, contributions from salaries and contributions on salaries
- 8. where a provision for deferred tax is recognised in the balance sheet, the deferred tax balances at the end of the financial year, and the movement in those balances during the financial year
- 9. the name and registered office of each of the undertakings in which the undertaking, either itself or through a person acting in their own name but on the undertaking's behalf, holds a participating interest, showing the proportion of the capital held, the amount of capital and reserves, and the profit or loss for the latest financial year of the undertaking concerned for which financial statements have been adopted; the information concerning capital and reserves and the profit or loss may be omitted where the undertaking concerned does not publish its balance sheet and is not controlled by another undertaking
- 10. the number and the nominal value or, in the absence of a nominal value, the accounting par value of the shares subscribed during the financial year within the limits of the authorised capital
- 11. the existence of any participation certificates, convertible debentures, warrants, options or similar securities or rights, with an indication of their number and the rights they confer
- 12. the name, registered office and legal form of each of the undertakings of which the undertaking is a member having unlimited liability
- 13. the name and registered office of the undertaking which draws up the consolidated financial statements of the largest group of undertakings of which the undertaking forms part as a controlled group member
- 14. the name and registered office of the undertaking which draws up the consolidated financial statements of the smallest group of undertakings of which the undertaking forms part as a controlled group member and which is also included in the group of undertakings referred to in point 13
- 15. the place where copies of the consolidated financial statements referred to in points 13 and 14 may be obtained, provided that they are available
- 16. the nature and business purpose of the undertaking's arrangements that are not included in the balance sheet and the financial impact on the undertaking of those arrangements, provided that the risks or benefits arising from such arrangements are material and in so far as the disclosure of such risks or benefits is necessary for the purposes of assessing the financial position of the undertaking
- 17. the nature and the financial effect of material events arising after the balance sheet date which are not reflected in the profit and loss account or balance sheet

Company Luka Ploče d.d.

- a) Refer to the MANAGEMENT REPORT for quarter 2 of 2024.
- b) The latest annual financial statements of the issuer can be accessed on the Issuer's official website: www.lukaploce.hr; the Zagreb Stock Exchange website: www.zse.hr; as well as on the Official register of prescribed information (HANFA).
- c) Accounting policies consistent with those applied in the audited annual finacial statements for the year ended 31 December 2023, have been applied to the quarterly reporting for 2024. These are in accordance with International Financial Reporting Standards as adopted in the EU.
- d) Not applicable
- e) Not applicable

1. Luka Ploče d.d.

Trg kralja Tomislava 21, 20340 Ploče, Croatia

MBS:090006523; Commercial court in Split, Permanent services in Dubrovnik

OIB: 51228874907 MB: 03036138

The principle activities of the Company: port services (handling of goods), storage and wholesale and retail services in domestic and foreign trade.

- 2. Accounting policies consistent with those applied in the audited annual finacial statements for the year ended 31 December 2023, have been applied to the quarterly reporting for 2024. These are in accordance with International Financial Reporting Standards as adopted in the EU.
- 3. The Company does not have any financial commitments, guarantees or contingencies that are not included in the balance sheet.
- 4. Refer to the MANAGEMENT REPORT for guarter 2 of 2024.
- 5. The Company has liabilities relating to leases under IFRS 16 (4,412,634 EUR), long term bank borrowings for purchased PPE against which insurance policies have been secured (9,698,700 EUR) and liabilities towards the State for sold apartments sold on credit to its employees in accordance with the legal regulations of the Republic of Croatia in the ealry 1990's and which are secured by mortgages on the apartments (66,982EUR).
- 6. The average number of employees during quarter 2 of 2024: 392.
- 7. The Company has not capitalised on the cost of salaries in part or in full.
- 8. Deferred tax amounts to 185,673 EUR on 31 December 2023 and 30 June 2024.
- 9. The Company has an equity stake in 2 associates, namely (1) Lučka sigurnost d.o.o. Trg kralja Tomislava 21, 20340 Ploče in which it holds a 49% stake and (2) Vizir d.o.o. Trg kralja Tomislava 21, 20340 Ploče in which it holds a 49% stake. Refer to note 20 and note 33 in the audited financial statements for the year ended 31 December 2023. There were no changes to said in 2024.
- 10. The share capital of the Company as at 30 June 2024 comprises 422,967 shares. The nominal value amounts to 53 EUR.
- 11. The Company has no participation certificates, convertible debentures, warrants, options or similar securities or rights.
- 12. Not applicable
- 13. The consolidated financial statements of the Issuer refer to the largest group of undertakings of which the undertaking forms part as a controlled group member. The Issuer is not a controlled member of any other group. Refer to point 1 above for detail regarding name and registered office of the Issuer who is repsonible for preparing consolidated financial statements.
- 14. Not applicable
- 15. The Company prepares the consoidated financial statements which are published on the websites: www.lukaploce.hr i www.zse.hr
- 16. Not applicable
- 17. There were no material events arising after the balance sheet date which were not reflected in the profit and loss account or balance sheet at 30.6.2024.





Trg kralja Tomislava 21, 20340 Ploče - Hrvatska • OIB: 51228874907 • www.luka-ploce.hr

STATEMENT OF RESPONSIBILITY FOR COMPILING THE QUARTERLY REPORT

To the best of our knowledge, the quarterly financial statements of the Issuer Luka Ploče d.d. ("the Company") are prepared in accordance with International Financial Reporting Standards (IFRS) and the Croatian Accounting Act that is enforce on the date of issuance of this report.

The unaudited separate financial statements of the Company Luka Ploče d.d. and the unaudited consolidated financial statements of the Luka Ploče Group for the period 1 January 2024 to 30 June 2024 give a true and objective view of the assets and liabilities, financial position, profit or loss of the Company and the companies included in the consolidation as a whole.

The interim management report objectively presents the development and results of business activities of the Company and the companies included in the consolidation as a whole, as well as a description of the most significant risks and uncertainties to which they are exposed.

Hrvoje Livaja President of the Management Board Daniela Marelić Member of the Management Board

Ploče, 31.07.2024.

The Company is registered at the Commercial court in Split, Permanent services in Dubrovnik under the Registered Company Number (MBS): 090006523, Company Identification Number (OIB): 51228874907, The capital stock in the amount of 22.417.251,00 EUR was paid in full. Luka Ploče d.d. issued a total of 422.967 ordinary shares, in the nominal amount of 53,00 EUR. President of the Management Board: Hrvoje Livaja, Management Board member: Daniela Marelić