

LUKA PLOČE d.d.
Trg kralja Tomislava 21
20 340 Ploče

OIB: 51228874907

### LUKA PLOČE d.d.

UNAUDITED SEPARATE
INTERIM FINANCIAL REPORT
FOR THE PERIOD
01.01.2024. TO 31.12.2024.

Ploče, February 2025

This version of our report is a translation from the original, which was prepared in the Croatian language. All possible care has been taken to ensure that the translation is an accurate representation of the original. However, in all matters of interpretation of information, views or opinions, the original language version of our report takes precedence over this translation.

for the 4<sup>th</sup> quarter of 2024

The quarterly report in accordance with Article 468 of the ZTK comprises:

- i. QUARTERLY FINANCIAL REPORT
  - Balance sheet
  - Statement of profit or loss
  - Statement of cash flows
  - Statement of changes in equity
  - Notes
- ii. INTERIM MANAGEMENT REPORT
- iii. STATEMENT OF RESPONSIBILITY FOR COMPILING THE QUARTERLY REPORT

The report which follows relates to section ii. INTERIM MANAGEMENT REPORT.



for the 4<sup>th</sup> quarter of 2024

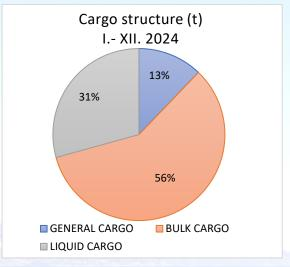
• The **throughput for the period** ended 31 December 2024 amounted to 3,957,688 tons, evidencing a **decrease** of **17%** in comparison to the same period in the prior year (2023: 4,779,698 tons).

- The total decrease in throughput is primarily attributed to a decline of 29% in bulk cargo

throughput when compared to 31 December 2023, driven mainly by a 42% decline in coal handling when compared to the same period in the prior year.

The primary drivers of the decline in coal handling can be attributed to the following:

 The decision of our business partner ArcelorMittal, Zenica to shut down its coking plant that operated as part of the greater steel factory operations in Zenica, concluded at the beginning of the 2024 financial year. As a result, ArcelorMittal, Zenica replaced coal as a cargo type in its operations with coke,



which it in part imports through the port of Ploče. The throughput of coke handled at the port of Ploče is less than the troughput of coal which was handled at the port in previous years.

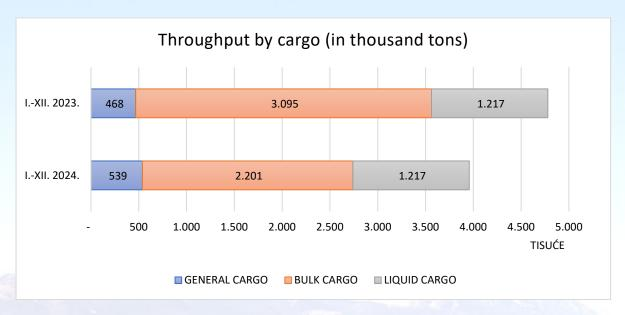
2.) A catastrophic natural disaster occurred on 4 October 2024 in Bosnia and Herzegovina that resulted in human casualties and extensive material damage to infrastructure. The storm accompanied by extreme rainfall resulted, amongst others, in large-scale damage to the transport infrastructure that connects the port of Ploče with its users in the region. Given the extreme damage to the railway infrastructure around Jablanica and Konjic, railway traffic was suspended with immediate effect. As a consequence, the delivery and shipment of cargo by rail to and from the port of Ploče was suspended. Since this railway connection is the only means of rail carriage to and from the port of Ploče via which the bulk of throughput is transported to and from Bosnia and Hercegovina and Serbia, the impact of this event resulted in a significant decline of throughput in the port during quarter 4 of 2024.

On 31 January 2025 the reconstruction of the destroyed railway infrustructure was completed and railway traffic recommenced after almost 4 months since the devastating floods afflicted the area of Donja Jablanica. While railway traffic was suspended, cargo for the BiH market was transported by road with trucks. With the completion of reconstruction of the railway line, all conditions have been met to allow for normal dispatch of cargo to and from customers in BiH and Serbia via the port of Ploče.

Total throughput during the 4<sup>th</sup> quarter of 2024 amounted to 659 thousand tons, evidencing a decrease of 35% in comparison to the 4<sup>th</sup> quarter of 2023, and a decrease of 53% in comparison to the 4<sup>th</sup> quarter of 2022.

 General cargo throughput evidenced an increase of 15% primarily attributed to the increase of throughput relating to steel billets and steel coils. Liquid cargo throughput has remained constant when compared to the prior year.

for the 4<sup>th</sup> quarter of 2024



- Income from sales amounted to 30,814 thousand euro, evidencing a decrease of 14% in comparison to the same period in the prior year (2023: 35,740 thousand euro). The decrease in income from sales is lower than the decrease in throughput due to cargo structure.
- Income from trading amounted to 66,304 thousand euro, evidencing a 71% increase when compared to the same period in the prior year (2023: 38,862 thousand euro). This can be attributed to the increase the quantity of trading goods year-on-year: during 2024 throughput from trading activities amounted to 321 thousand tons while, for the same period in the prior year, throughput from trading activities amounted to 164 thousand tons.
- Operating expenses excluding depreciation and amortisation amounted to 85,685 thousand euro (2023: 58,618 thousand euro), of which 64,402 thousand euro relates to the cost of goods sold (2023: 37,255 thousand euro). Operating expenses excluding the cost of goods sold have remained constant in comparison to the same period in the prior year.
- EBITDA margin excluding the impact of trading for the period ended 31 December 2024 amounted to 31% while the EBITDA margin for the same period in 2023 amounted to 41%.

for the 4<sup>th</sup> quarter of 2024

### **KEY FINANCIAL INDICATORS**

	REALISED 1-12/2024	REALISED 1-12/2023
EBITDA (earnings before interest, taxation, depreciation and amortisation) ('000 euro)	11,662	16,615
EBITDA margin	11.98%	22.09%
<b>EBIT</b> ('000 euro)	8,552	13,923
EBIT margin	8.79%	18.51%
Net profit before taxation ('000 euro)	8,030	12,576

	REALISED 1-12/2024	REALISED 2023
Liquidity ratios		
Working capital ('000 euro)	38,208	36,680
Current liquidity ratio	9.55	6.19
Working capital turn over	2.55	2.05
Working capital days	143	178
Days in period	365	365
Debt ratios		
Current liabilities/equity	0.06	0.10
Non-current liabilities/equity	0.20	0.26
Borrowings/equity	0.17	0.21
Liabilities/equity	0.26	0.35
Liabilities/assets	0.21	0.26
	REALISED 1-12/2024	REALISED 1-12/2023
Performance ratios		
EBITDA margin	11.98%	22.09%
EBIT margin	8.79%	18.51%
Net margin before taxation	8.25%	16.72%
Productivity indicators		
Number of employees	372	403
Income per employee	261,687	186,686

for the 4th quarter of 2024

### Trade receivables, financial indebtedness and the Company's liquidity outlook

**Trade receivables** as at 31 December 2024 amounted to **17,959 million euro**, which evidences a decrease of **19%** when compared to the same period in the prior year. **80%** of the total trade receivables are **not yet due**, of which **51%** relate to **trading goods not yet dispatched**. 42% of overdue receivables have a maturity of less than 30 days.

Liabilities to banks amounted to 13,365 thousand euro on 31 December 2024. These relate to:

- Long term HBOR loan, which was contracted in 2018 at a fixed interest rate, amounting to 9.69 million euro.
- Long term HPB loan which was contracted at a variable interest rate linked to the EURIBOR amounting to 3.67 million euro.

**Cash** and cash equivalents **increased** by **22**% from 17,114 thousand euro on 31 December 2023 to **20,879** thousand euro on 31 December 2024.

The Company continues to maintain a satisfactory level of liquid assets sufficient to meet all liabilities as they fall due.

#### **Human resources**

**Employee headcount** has **decreased** by 31 employees from 403 employees as at 31 December 2023 to **372** employees as at 31 December 2024. **Staff costs** have **increased** by **5%** when compared to the same period in the prior year. The **average gross salary per employee** amounts to **1,667** euro in 2024, while the same amounted to **1,538** euro during the same period in the prior year, evidencing an increase of **8%**.

### The Russian-Ukrainian crisis and impact of sanctions imposed against Russia on the business

Taking into consideration the previous three years, we note that the Russian-Ukrainian crisis has contributed positively to the Company's operations as a result of the disruption noted across global logistics flow chains driving additional throughput to the Company over this period. Total throughput continues to demonstrate a slight increase to throughput prior to the crisis (annual throughput in 2021): evidencing a 2% increase in throughput in 2024; a 23% increase in throughput in 2023; and a 43% increase in throughput in 2022, when compared to same in 2021.

The Company did not execute any financial transactions with any Russian financial institution and does not have financial exposure to same. There were no transactions with Russia during 2024.

The Company has assessed the associated risks arising from the aforementioned as follows:

- Increase in the cost of transport, raw materials and supplies, energy and fuel (when compared to previous years before the conflict), which is further transferred to other costs.
- Given the significant increase in costs and compacted by logistical challenges faced, the Company
  has noted an increase in requests for advance payments by suppliers while the delivery time for
  receipt of goods from suppliers has been prolonged.

Although the above-mentioned risks still exist, a reduced inflationary pressure on the Company's operations has been observed when compared to 2022 and 2023 (e.g. in terms of commodity prices and energy prices). However, the pressure of heightened macroeconomic factors is still visible when considering the Company's operations, and that of our business partners especially given the catastrophic

for the 4<sup>th</sup> quarter of 2024

natural disaster in Bosnia and Herzegovina which occurred at the beginning of the 4<sup>th</sup> quarter resulting in the suspension of railway traffic for cargo intended for the markets of Bosnia and Hercegovina and Serbia until completion of the reconstruction of the railway infrastructure on 31 January 2025.

The Company continues to maintain a satisfactory level of liquid assets sufficient to meet all liabilities as they fall due.

In Ploče, 24 February 2025 Management Board of Luka Ploče d.d.



Annex 1	ISSUER'S GENERAL DATA
Reporting period:	01.01.24 to 31.12.24
Year:	2024
Quarter:	4.
Quarte	rly financial statements
egistration number (MB): 03036138	Issuer's home Member State code:
Entity's registration number (MBS):	
Personal identification number (OIB): 51228874907	LEI: <b>74780000P0WHNTXNI633</b>
Institution code:	
Name of the issuer: Luka Ploče d.d.	
Postcode and town: 20340	Ploče
treet and house number: Trg kralja Tomislava 2	21
E-mail address: financije@luka-ploc	ce.hr
Web address: www.luka-ploce.hr	
Number of employees (end of the reporting 372	
Consolidated report: KN (K	N-not consolidated/KD-consolidated)
Audited: RN	(RN-not audited/RD-audited)
Names of subsidiaries (according to IFRS):	Registered office: MB:
Bookkeeping firm: Ne	(Yes/No) (name of the bookkeeping firm)
Contact person: DANIELA MARELIĆ	ne of the contact person)
Telephone: 020 603 223	is an contact person,
E-mail address: d.marelic@luka-plo	oce.hr
Audit firm: (name of the audit firm)	
Certified auditor: (name and surname)	

### BALANCE SHEET balance as at 31.12..2024

balance as at 31.12	2024		in EUR
Submitter: Luka Ploče d.d.			III EON
Item	ADP code	Last day of the preceding business year	At the reporting date of the current period
1	2	3	4
A) RECEIVABLES FOR SUBSCRIBED CAPITAL UNPAID	004	0	0
B) FIXED ASSETS (ADP 003+010+020+031+036)	001 002	55.846.040	58.337.809
I INTANGIBLE ASSETS (ADP 004 to 009)	003	18.672	15.911
Research and development     Concessions, patents, licences, trademarks, software and other	004	0	0
rights	005	0	0
3 Goodwill	006	0	
4 Advances for the purchase of intangible assets 5 Intangible assets in preparation	007 008	0	
6 Other intangible assets	009	18.672	
II TANGIBLE ASSETS (ADP 011 to 019)	010	54.543.750	54.064.597
1 Land 2 Buildings	011 012	4.827.103 1.016.359	4.650.527 992.163
3 Plant and equipment	013	44.864.956	45.080.056
4 Tools, working inventory and transportation assets	014	2.561.454	2.282.755
5 Biological assets 6 Advances for the purchase of tangible assets	015 016	0 488.268	0
7 Tangible assets in preparation	017	575.723	893.251
8 Other tangible assets	018	0	0
9 Investment property	019	209.887	165.845
III FIXED FINANCIAL ASSETS (ADP 021 to 030)  1 Investments in holdings (shares) of undertakings within the group	020 021	1.006.230 995.679	4.006.230 3.995.679
2 Investments in other securities of undertakings within the group	022	0	
3 Loans, deposits, etc. to undertakings within the group	023	0	0
Investments in holdings (shares) of companies linked by virtue of participating interests	024	10.551	10.551
5 Investment in other securities of companies linked by virtue of participating interests	025	0	0
6 Loans, deposits etc. to companies linked by virtue of participating interests	026	0	0
7 Investments in securities	027	0	0
8 Loans, deposits, etc. given	028	0	
9 Other investments accounted for using the equity method     10 Other fixed financial assets	029 030	0	
IV RECEIVABLES (ADP 032 to 035)	030	91.715	
1 Receivables from undertakings within the group	032	0	
2 Receivables from companies linked by virtue of participating interests	033	0	0
3 Customer receivables	034	0	
4 Other receivables V DEFERRED TAX ASSETS	035 036	91.715 185.673	78.415 172.656
C) CURRENT ASSETS (ADP 038+046+053+063)	037	41.896.402	
I INVENTORIES (ADP 039 to 045)	038	936.803	
1 Raw materials and consumables 2 Work in progress	039 040	935.938	
3 Finished goods	040	0	
4 Merchandise	042	0	
5 Advances for inventories	043	865	
6 Fixed assets held for sale 7 Biological assets	044 045	0	
II RECEIVABLES (ADP 047 to 052)	046	23.068.645	19.525.747
1 Receivables from undertakings within the group	047	0	100.758
2 Receivables from companies linked by virtue of participating interests	048	0	0
3 Customer receivables	049	22.169.128	17.959.389
4 Receivables from employees and members of the undertaking	050	749	
5 Receivables from government and other institutions 6 Other receivables	051 052	303.113 595.655	
III CURRENT FINANCIAL ASSETS (ADP 054 to 062)	053	777.008	1.100.627
1 Investments in holdings (shares) of undertakings within the group	054	0	0
2 Investments in other securities of undertakings within the group	055	0	0
3 Loans, deposits, etc. to undertakings within the group	056	206.594	557.635
4 Investments in holdings (shares) of companies linked by virtue of participating interests	057	0	0
5 Investment in other securities of companies linked by virtue of participating interests	058	0	0
6 Loans, deposits etc. to companies linked by virtue of participating interests	059	0	
7 Investments in securities 8 Loans, deposits, etc. given	060 061	37.854 483.380	
9 Other financial assets	062	49.180	000.967
IV CASH AT BANK AND IN HAND	063	17.113.946	
D ) PREPAID EXPENSES AND ACCRUED INCOME  E) TOTAL ASSETS (ADP 001+002+037+064)	064 065	129.583 97.872.025	
OFF-BALANCE SHEET ITEMS	066	97.872.025	101.014.564
	_		

LIABILITIES			
A) CAPITAL AND RESERVES (ADP 068 to	067	70.007.400	00 004 402
070+076+077+083+086+089)	067	73.687.130	80.204.193
I INITIAL (SUBSCRIBED) CAPITAL	068	22.417.251	22.417.251
II CAPITAL RESERVES	069	11.731.516	11.731.516
III RESERVES FROM PROFIT (ADP 071+072-073+074+075)	070	5.201.058	5.201.058
1 Legal reserves	071	1.122.747	1.122.747
2 Reserves for treasury shares	072	1.181.838	1.181.838
3 Treasury shares and holdings (deductible item)	073	-141.524	-141.524
4 Statutory reserves	074	0	0
5 Other reserves	075	3.037.997	3.037.997
IV REVALUATION RESERVES	076	0	0
V FAIR VALUE RESERVES AND OTHER (ADP 078 to 082)	077	0	0
1 Financial assets at fair value through other comprehensive income	070		
(i.e. available for sale)	078	0	0
2 Cash flow hedge - effective portion	079	0	0
3 Hedge of a net investment in a foreign operation - effective portion	080	0	0
4 Other fair value reserves	081	0	0
5 Exchange differences arising from the translation of foreign			
operations (consolidation)	082	0	0
VI RETAINED PROFIT OR LOSS BROUGHT FORWARD (ADP 084-			
085)	083	24.050.376	34.337.305
1 Retained profit	084	24.050.376	34.337.305
2 Loss brought forward	085	0	0
VII PROFIT OR LOSS FOR THE BUSINESS YEAR (ADP 087-088)	086	10.286.929	6.517.063
1 Profit for the business year	087	10.286.929	6.517.063
2 Loss for the business year	088	0	0
VIII MINORITY (NON-CONTROLLING) INTEREST	089	0	0
B) PROVISIONS (ADP 091 to 096)	090	949.007	902.506
1 Provisions for pensions, termination benefits and similar obligations	091	745.092	884.517
2 Provisions for tax liabilities	092	0	0
3 Provisions for ongoing legal cases	093	203.915	17.989
4 Provisions for renewal of natural resources	094	0	0
5 Provisions for warranty obligations	095	0	0
5 Provisions for warranty obligations 6 Other provisions		0	0
5 Provisions for warranty obligations 6 Other provisions  C) LONG-TERM LIABILITIES (ADP 098 to 108)	095	0	0
5 Provisions for warranty obligations 6 Other provisions	095 096	0	0
5 Provisions for warranty obligations 6 Other provisions  C) LONG-TERM LIABILITIES (ADP 098 to 108) 1 Liabilities to undertakings within the group	095 096 097 098	0 0 17.888.446 0	0 0 15.438.722 0
5 Provisions for warranty obligations 6 Other provisions  C) LONG-TERM LIABILITIES (ADP 098 to 108)  1 Liabilities to undertakings within the group  2 Liabilities for loans, deposits, etc. of undertakings within the group	095 096 097 098	0 0 17.888.446 0	0 0 15.438.722 0
5 Provisions for warranty obligations 6 Other provisions  C) LONG-TERM LIABILITIES (ADP 098 to 108)  1 Liabilities to undertakings within the group  2 Liabilities for loans, deposits, etc. of undertakings within the group  3 Liabilities to companies linked by virtue of participating interests	095 096 097 098	0 0 17.888.446 0	0 0 15.438.722 0
5 Provisions for warranty obligations 6 Other provisions  C) LONG-TERM LIABILITIES (ADP 098 to 108)  1 Liabilities to undertakings within the group  2 Liabilities for loans, deposits, etc. of undertakings within the group  3 Liabilities to companies linked by virtue of participating interests 4 Liabilities for loans, deposits etc. of companies linked by virtue of	095 096 097 098	0 0 17.888.446 0	0 0 15.438.722 0
5 Provisions for warranty obligations 6 Other provisions  C) LONG-TERM LIABILITIES (ADP 098 to 108)  1 Liabilities to undertakings within the group  2 Liabilities for loans, deposits, etc. of undertakings within the group  3 Liabilities to companies linked by virtue of participating interests  4 Liabilities for loans, deposits etc. of companies linked by virtue of participating interests	095 096 097 098 099 100	0 0 17.888.446 0 0 0	0 0 15.438.722 0 0 0
5 Provisions for warranty obligations 6 Other provisions  C) LONG-TERM LIABILITIES (ADP 098 to 108)  1 Liabilities to undertakings within the group  2 Liabilities for loans, deposits, etc. of undertakings within the group  3 Liabilities to companies linked by virtue of participating interests 4 Liabilities for loans, deposits etc. of companies linked by virtue of participating interests 5 Liabilities for loans, deposits etc.	095 096 097 098 099 100 101	0 0 17.888.446 0 0 0 0	0 0 15.438.722 0 0 0 0
5 Provisions for warranty obligations 6 Other provisions  C) LONG-TERM LIABILITIES (ADP 098 to 108)  1 Liabilities to undertakings within the group  2 Liabilities for loans, deposits, etc. of undertakings within the group  3 Liabilities to companies linked by virtue of participating interests 4 Liabilities for loans, deposits etc. of companies linked by virtue of participating interests 5 Liabilities for loans, deposits etc. 6 Liabilities to banks and other financial institutions	095 096 097 098 099 100 101 102 103	0 0 17.888.446 0 0 0 0 0 13.365.366	0 0 15.438.722 0 0 0 0 0 0 11.370.628
5 Provisions for warranty obligations 6 Other provisions  C) LONG-TERM LIABILITIES (ADP 098 to 108)  1 Liabilities to undertakings within the group  2 Liabilities for loans, deposits, etc. of undertakings within the group  3 Liabilities to companies linked by virtue of participating interests 4 Liabilities for loans, deposits etc. of companies linked by virtue of participating interests 5 Liabilities for loans, deposits etc. 6 Liabilities to banks and other financial institutions 7 Liabilities for advance payments	095 096 097 098 099 100 101 102 103 104	0 0 17.888.446 0 0 0 0 0 0 13.365.366 47.500	0 0 15.438.722 0 0 0 0 0 0 0 11.370.628 47.500
5 Provisions for warranty obligations 6 Other provisions  C) LONG-TERM LIABILITIES (ADP 098 to 108)  1 Liabilities to undertakings within the group  2 Liabilities for loans, deposits, etc. of undertakings within the group  3 Liabilities to companies linked by virtue of participating interests 4 Liabilities for loans, deposits etc. of companies linked by virtue of participating interests 5 Liabilities for loans, deposits etc. 6 Liabilities to banks and other financial institutions 7 Liabilities for advance payments 8 Liabilities to suppliers	095 096 097 098 099 100 101 102 103 104 105	0 0 17.888.446 0 0 0 0 0 0 13.365.366 47.500	0 0 15.438.722 0 0 0 0 0 0 11.370.628 47.500
5 Provisions for warranty obligations 6 Other provisions  C) LONG-TERM LIABILITIES (ADP 098 to 108)  1 Liabilities to undertakings within the group  2 Liabilities for loans, deposits, etc. of undertakings within the group  3 Liabilities to companies linked by virtue of participating interests 4 Liabilities for loans, deposits etc. of companies linked by virtue of participating interests 5 Liabilities for loans, deposits etc. 6 Liabilities to banks and other financial institutions 7 Liabilities for advance payments 8 Liabilities to suppliers 9 Liabilities for securities	095 096 097 098 099 100 101 102 103 104 105	0 0 17.888.446 0 0 0 0 0 0 13.365.366 47.500 0	0 0 15.438.722 0 0 0 0 0 0 11.370.628 47.500 0
5 Provisions for warranty obligations 6 Other provisions  C) LONG-TERM LIABILITIES (ADP 098 to 108)  1 Liabilities to undertakings within the group  2 Liabilities for loans, deposits, etc. of undertakings within the group  3 Liabilities to companies linked by virtue of participating interests 4 Liabilities for loans, deposits etc. of companies linked by virtue of participating interests 5 Liabilities for loans, deposits etc. 6 Liabilities for loans, deposits etc. 7 Liabilities for advance payments 8 Liabilities to suppliers 9 Liabilities for securities 10 Other long-term liabilities	095 096 097 098 099 100 101 102 103 104 105 106	0 0 17.888.446 0 0 0 0 0 13.365.366 47.500 0 4.475.580	0 0 15.438.722 0 0 0 0 0 0 11.370.628 47.500
5 Provisions for warranty obligations 6 Other provisions  C) LONG-TERM LIABILITIES (ADP 098 to 108)  1 Liabilities to undertakings within the group  2 Liabilities for loans, deposits, etc. of undertakings within the group  3 Liabilities to companies linked by virtue of participating interests 4 Liabilities for loans, deposits etc. of companies linked by virtue of participating interests 5 Liabilities for loans, deposits etc. 6 Liabilities for loans, deposits etc. 7 Liabilities for advance payments 8 Liabilities to suppliers 9 Liabilities for securities 10 Other long-term liabilities 11 Deferred tax liability	095 096 097 098 099 100 101 102 103 104 105 106 107	0 0 17.888.446 0 0 0 0 0 13.365.366 47.500 0 4.475.580	0 0 15.438.722 0 0 0 0 0 0 11.370.628 47.500 0 0 4.020.594
5 Provisions for warranty obligations 6 Other provisions  C) LONG-TERM LIABILITIES (ADP 098 to 108)  1 Liabilities to undertakings within the group  2 Liabilities for loans, deposits, etc. of undertakings within the group  3 Liabilities to companies linked by virtue of participating interests 4 Liabilities for loans, deposits etc. of companies linked by virtue of participating interests 5 Liabilities for loans, deposits etc. 6 Liabilities for loans, deposits etc. 7 Liabilities for advance payments 8 Liabilities for advance payments 9 Liabilities for securities 10 Other long-term liabilities 11 Deferred tax liability  D) SHORT-TERM LIABILITIES (ADP 110 to 123)	095 096 097 098 099 100 101 102 103 104 105 106 107 108	0 0 17.888.446 0 0 0 0 0 13.365.366 47.500 0 4.475.580 0 5.257.999	0 0 15.438.722 0 0 0 0 0 0 11.370.628 47.500 0 4.020.594 0
5 Provisions for warranty obligations 6 Other provisions  C) LONG-TERM LIABILITIES (ADP 098 to 108)  1 Liabilities to undertakings within the group  2 Liabilities for loans, deposits, etc. of undertakings within the group  3 Liabilities to companies linked by virtue of participating interests 4 Liabilities for loans, deposits etc. of companies linked by virtue of participating interests 5 Liabilities for loans, deposits etc. 6 Liabilities for loans, deposits etc. 7 Liabilities for advance payments 8 Liabilities to suppliers 9 Liabilities for securities 10 Other long-term liabilities 11 Deferred tax liability	095 096 097 098 099 100 101 102 103 104 105 106 107	0 0 17.888.446 0 0 0 0 0 13.365.366 47.500 0 4.475.580	0 0 15.438.722 0 0 0 0 0 0 11.370.628 47.500 0 0 4.020.594 0
5 Provisions for warranty obligations 6 Other provisions  C) LONG-TERM LIABILITIES (ADP 098 to 108)  1 Liabilities to undertakings within the group  2 Liabilities for loans, deposits, etc. of undertakings within the group  3 Liabilities to companies linked by virtue of participating interests 4 Liabilities for loans, deposits etc. of companies linked by virtue of participating interests 5 Liabilities for loans, deposits etc. 6 Liabilities for loans, deposits etc. 7 Liabilities for advance payments 8 Liabilities for advance payments 9 Liabilities for securities 10 Other long-term liabilities 11 Deferred tax liability  D) SHORT-TERM LIABILITIES (ADP 110 to 123)	095 096 097 098 099 100 101 102 103 104 105 106 107 108	0 0 17.888.446 0 0 0 0 0 13.365.366 47.500 0 4.475.580 0 5.257.999	0 0 15.438.722 0 0 0 0 0 0 11.370.628 47.500 0 0 4.020.594 0 4.359.274 81.958
5 Provisions for warranty obligations 6 Other provisions C) LONG-TERM LIABILITIES (ADP 098 to 108)  1 Liabilities to undertakings within the group 2 Liabilities for loans, deposits, etc. of undertakings within the group 3 Liabilities to companies linked by virtue of participating interests 4 Liabilities for loans, deposits etc. of companies linked by virtue of participating interests 5 Liabilities for loans, deposits etc. 6 Liabilities for loans, deposits etc. 7 Liabilities for advance payments 8 Liabilities for advance payments 9 Liabilities for securities 10 Other long-term liabilities 11 Deferred tax liability D) SHORT-TERM LIABILITIES (ADP 110 to 123) 1 Liabilities for loans, deposits, etc. of undertakings within the group	095 096 097 098 099 100 101 102 103 104 105 106 107 108 109 110	0 0 17.888.446 0 0 0 0 0 13.365.366 47.500 0 4.475.580 0 5.257.999 316.620	0 0 15.438.722 0 0 0 0 0 11.370.628 47.500 0 4.020.594 0 4.359.274 81.958
5 Provisions for warranty obligations 6 Other provisions C) LONG-TERM LIABILITIES (ADP 098 to 108)  1 Liabilities to undertakings within the group 2 Liabilities for loans, deposits, etc. of undertakings within the group 3 Liabilities for loans, deposits etc. of companies linked by virtue of participating interests 4 Liabilities for loans, deposits etc. of companies linked by virtue of participating interests 5 Liabilities for loans, deposits etc. 6 Liabilities for loans, deposits etc. 6 Liabilities to banks and other financial institutions 7 Liabilities for advance payments 8 Liabilities for securities 9 Liabilities for securities 10 Other long-term liabilities 11 Deferred tax liability D) SHORT-TERM LIABILITIES (ADP 110 to 123) 1 Liabilities to undertakings within the group 2 Liabilities for loans, deposits, etc. of undertakings within the group 3 Liabilities to companies linked by virtue of participating interests	095 096 097 098 099 100 101 102 103 104 105 106 107 108 109 110	0 0 17.888.446 0 0 0 0 0 13.365.366 47.500 0 4.475.580 0 5.257.999 316.620	0 0 15.438.722 0 0 0 0 0 11.370.628 47.500 0 4.020.594 0 4.359.274 81.958
5 Provisions for warranty obligations 6 Other provisions C) LONG-TERM LIABILITIES (ADP 098 to 108)  1 Liabilities to undertakings within the group 2 Liabilities for loans, deposits, etc. of undertakings within the group 3 Liabilities for loans, deposits etc. of companies linked by virtue of participating interests 4 Liabilities for loans, deposits etc. of companies linked by virtue of participating interests 5 Liabilities for loans, deposits etc. 6 Liabilities for loans, deposits etc. 7 Liabilities for advance payments 8 Liabilities for advance payments 9 Liabilities for securities 10 Other long-term liabilities 11 Deferred tax liability D) SHORT-TERM LIABILITIES (ADP 110 to 123) 1 Liabilities for loans, deposits, etc. of undertakings within the group 2 Liabilities to companies linked by virtue of participating interests 4 Liabilities for loans, deposits etc. of companies linked by virtue of	095 096 097 098 099 100 101 102 103 104 105 106 107 108 109 110	0 0 17.888.446 0 0 0 0 0 13.365.366 47.500 0 4.475.580 0 5.257.999 316.620	0 0 15.438.722 0 0 0 0 0 0 11.370.628 47.500 0 0 4.020.594
5 Provisions for warranty obligations 6 Other provisions  C) LONG-TERM LIABILITIES (ADP 098 to 108)  1 Liabilities to undertakings within the group  2 Liabilities for loans, deposits, etc. of undertakings within the group  3 Liabilities for loans, deposits etc. of companies linked by virtue of participating interests 4 Liabilities for loans, deposits etc. of companies linked by virtue of participating interests 5 Liabilities for loans, deposits etc. 6 Liabilities for loans, deposits etc. 7 Liabilities for advance payments 8 Liabilities for securities 9 Liabilities for securities 10 Other long-term liabilities 11 Deferred tax liability  D) SHORT-TERM LIABILITIES (ADP 110 to 123)  1 Liabilities for loans, deposits, etc. of undertakings within the group  2 Liabilities to companies linked by virtue of participating interests 4 Liabilities for loans, deposits etc. of companies linked by virtue of participating interests	095 096 097 098 099 100 101 102 103 104 105 106 107 108 109 110 111 112	0 0 17.888.446 0 0 0 0 0 13.365.366 47.500 0 4.475.580 0 5.257.999 316.620 0	0 0 15.438.722 0 0 0 0 0 0 11.370.628 47.500 0 4.020.594 0 4.359.274 81.958 0
5 Provisions for warranty obligations 6 Other provisions C) LONG-TERM LIABILITIES (ADP 098 to 108)  1 Liabilities to undertakings within the group 2 Liabilities for loans, deposits, etc. of undertakings within the group 3 Liabilities for loans, deposits etc. of companies linked by virtue of participating interests 4 Liabilities for loans, deposits etc. of companies linked by virtue of participating interests 5 Liabilities for loans, deposits etc. 6 Liabilities for loans, deposits etc. 7 Liabilities for advance payments 8 Liabilities for securities 9 Liabilities for securities 10 Other long-term liabilities 11 Deferred tax liability D) SHORT-TERM LIABILITIES (ADP 110 to 123) 1 Liabilities to undertakings within the group 2 Liabilities for loans, deposits, etc. of undertakings within the group 3 Liabilities to companies linked by virtue of participating interests 4 Liabilities for loans, deposits etc. of companies linked by virtue of participating interests 5 Liabilities for loans, deposits etc.	095 096 097 098 099 100 101 102 103 104 105 106 107 108 109 110 111 112 113 114	0 0 17.888.446 0 0 0 0 0 13.365.366 47.500 0 4.475.580 0 5.257.999 316.620 0 62.611	0 0 15.438.722 0 0 0 0 0 0 11.370.628 47.500 0 4.020.594 0 4.359.274 81.958 0 73.710
5 Provisions for warranty obligations 6 Other provisions C) LONG-TERM LIABILITIES (ADP 098 to 108)  1 Liabilities to undertakings within the group 2 Liabilities for loans, deposits, etc. of undertakings within the group 3 Liabilities for loans, deposits etc. of companies linked by virtue of participating interests 4 Liabilities for loans, deposits etc. of companies linked by virtue of participating interests 5 Liabilities for loans, deposits etc. 6 Liabilities for loans, deposits etc. 7 Liabilities for advance payments 8 Liabilities for securities 9 Liabilities for securities 10 Other long-term liabilities 11 Deferred tax liability D) SHORT-TERM LIABILITIES (ADP 110 to 123) 1 Liabilities to undertakings within the group 2 Liabilities for loans, deposits, etc. of undertakings within the group 3 Liabilities to companies linked by virtue of participating interests 4 Liabilities for loans, deposits etc. of companies linked by virtue of participating interests 5 Liabilities for loans, deposits etc. 6 Liabilities to banks and other financial institutions	095 096 097 098 099 100 101 102 103 104 105 106 107 108 109 110 111 112 113 114 115	0 0 17.888.446 0 0 0 0 0 0 13.365.366 47.500 0 4.475.580 0 5.257.999 316.620 0 62.611 0	0 0 15.438.722 0 0 0 0 0 0 11.370.628 47.500 0 4.020.594 0 4.359.274 81.958 0 73.710
5 Provisions for warranty obligations 6 Other provisions C) LONG-TERM LIABILITIES (ADP 098 to 108)  1 Liabilities to undertakings within the group 2 Liabilities for loans, deposits, etc. of undertakings within the group 3 Liabilities for loans, deposits etc. of companies linked by virtue of participating interests 4 Liabilities for loans, deposits etc. of companies linked by virtue of participating interests 5 Liabilities for loans, deposits etc. 6 Liabilities for loans, deposits etc. 7 Liabilities for advance payments 8 Liabilities for securities 9 Liabilities for securities 10 Other long-term liabilities 11 Deferred tax liability D) SHORT-TERM LIABILITIES (ADP 110 to 123) 1 Liabilities to undertakings within the group 2 Liabilities for loans, deposits, etc. of undertakings within the group 3 Liabilities to companies linked by virtue of participating interests 4 Liabilities for loans, deposits etc. of companies linked by virtue of participating interests 5 Liabilities for loans, deposits etc. 6 Liabilities for loans, deposits etc. 6 Liabilities for loans, deposits etc. 6 Liabilities for advance payments	095 096 097 098 099 100 101 102 103 104 105 106 107 108 109 110 111 112 113 114 115 116	0 0 17.888.446 0 0 0 0 0 13.365.366 47.500 0 4.475.580 0 5.257.999 316.620 0 62.611 0	0 0 15.438.722 0 0 0 0 0 0 11.370.628 47.500 0 4.020.594 0 4.359.274 81.958 0 73.710 0
5 Provisions for warranty obligations 6 Other provisions C) LONG-TERM LIABILITIES (ADP 098 to 108)  1 Liabilities to undertakings within the group 2 Liabilities for loans, deposits, etc. of undertakings within the group 3 Liabilities for loans, deposits etc. of companies linked by virtue of participating interests 4 Liabilities for loans, deposits etc. of companies linked by virtue of participating interests 5 Liabilities for loans, deposits etc. 6 Liabilities for loans, deposits etc. 7 Liabilities for advance payments 8 Liabilities for securities 9 Liabilities for securities 10 Other long-term liabilities 11 Deferred tax liability D) SHORT-TERM LIABILITIES (ADP 110 to 123) 1 Liabilities to undertakings within the group 2 Liabilities for loans, deposits, etc. of undertakings within the group 3 Liabilities to companies linked by virtue of participating interests 4 Liabilities for loans, deposits etc. of companies linked by virtue of participating interests 5 Liabilities for loans, deposits etc. 6 Liabilities for loans, deposits etc. 6 Liabilities for loans, deposits etc. 7 Liabilities for advance payments 8 Liabilities to suppliers	095 096 097 098 099 100 101 102 103 104 105 106 107 108 109 110 111 112 113 114 115 116 117	0 0 17.888.446 0 0 0 0 0 13.365.366 47.500 0 4.475.580 0 5.257.999 316.620 0 62.611 0 0 1.994.738	0 0 15.438.722 0 0 0 0 0 0 11.370.628 47.500 0 4.020.594 0 4.359.274 81.958 0 73.710 0 0 1.994.738
5 Provisions for warranty obligations 6 Other provisions C) LONG-TERM LIABILITIES (ADP 098 to 108)  1 Liabilities to undertakings within the group  2 Liabilities for loans, deposits, etc. of undertakings within the group  3 Liabilities for loans, deposits etc. of companies linked by virtue of participating interests 4 Liabilities for loans, deposits etc. of companies linked by virtue of participating interests 5 Liabilities for loans, deposits etc. 6 Liabilities for loans, deposits etc. 7 Liabilities for advance payments 8 Liabilities for securities 9 Liabilities for securities 10 Other long-term liabilities 11 Deferred tax liability D) SHORT-TERM LIABILITIES (ADP 110 to 123) 1 Liabilities to undertakings within the group 2 Liabilities for loans, deposits, etc. of undertakings within the group 3 Liabilities to companies linked by virtue of participating interests 4 Liabilities for loans, deposits etc. of companies linked by virtue of participating interests 5 Liabilities for loans, deposits etc. 6 Liabilities for loans, deposits etc. 6 Liabilities for loans, deposits etc. 7 Liabilities for advance payments 8 Liabilities for securities 9 Liabilities for securities	095 096 097 098 099 100 101 102 103 104 105 106 107 108 109 110 111 112 113 114 115 116 117 118	0 0 17.888.446 0 0 0 0 0 13.365.366 47.500 0 4.475.580 0 5.257.999 316.620 0 62.611 0 0 1.994.738 0 793.023	0 0 15.438.722 0 0 0 0 0 0 11.370.628 47.500 0 4.020.594 0 4.359.274 81.958 0 73.710 0 0 1.994.738
5 Provisions for warranty obligations 6 Other provisions C) LONG-TERM LIABILITIES (ADP 098 to 108)  1 Liabilities to undertakings within the group  2 Liabilities for loans, deposits, etc. of undertakings within the group  3 Liabilities for loans, deposits etc. of companies linked by virtue of participating interests 4 Liabilities for loans, deposits etc. of companies linked by virtue of participating interests 5 Liabilities for loans, deposits etc. 6 Liabilities for advance payments  8 Liabilities for advance payments  9 Liabilities for securities 10 Other long-term liabilities 11 Deferred tax liability D) SHORT-TERM LIABILITIES (ADP 110 to 123)  1 Liabilities to undertakings within the group  2 Liabilities for loans, deposits, etc. of undertakings within the group  3 Liabilities to companies linked by virtue of participating interests 4 Liabilities for loans, deposits etc. of companies linked by virtue of participating interests 5 Liabilities for loans, deposits etc. 6 Liabilities for loans, deposits etc. 6 Liabilities for securities 1 Liabilities to employees	095 096 097 098 099 100 101 102 103 104 105 106 107 108 109 110 111 112 113 114 115 116 117 118 119	0 0 17.888.446 0 0 0 0 0 13.365.366 47.500 0 4.475.580 0 5.257.999 316.620 0 62.611 0 0 1.994.738 0 793.023	0 0 15.438.722 0 0 0 0 0 0 11.370.628 47.500 0 4.020.594 0 4.020.594 81.958 0 73.710 0 0 1.994.738 0 836.655
5 Provisions for warranty obligations 6 Other provisions C) LONG-TERM LIABILITIES (ADP 098 to 108)  1 Liabilities to undertakings within the group  2 Liabilities for loans, deposits, etc. of undertakings within the group  3 Liabilities for loans, deposits etc. of companies linked by virtue of participating interests 4 Liabilities for loans, deposits etc. of companies linked by virtue of participating interests 5 Liabilities for loans, deposits etc. 6 Liabilities for advance payments 8 Liabilities to suppliers 9 Liabilities for securities 10 Other long-term liabilities 11 Deferred tax liability D) SHORT-TERM LIABILITIES (ADP 110 to 123) 1 Liabilities to undertakings within the group 2 Liabilities for loans, deposits, etc. of undertakings within the group 3 Liabilities to companies linked by virtue of participating interests 4 Liabilities for loans, deposits etc. of companies linked by virtue of participating interests 5 Liabilities for loans, deposits etc. 6 Liabilities for loans, deposits etc. 6 Liabilities for securities 1 Liabilities to employees 1 Taxes, contributions and similar liabilities	095 096 097 098 099 100 101 102 103 104 105 106 107 108 109 110 111 112 113 114 115 116 117 118 119	0 0 17.888.446 0 0 0 0 0 13.365.366 47.500 0 4.475.580 0 5.257.999 316.620 0 62.611 0 0 1.994.738 0 793.023	0 0 15.438.722 0 0 0 0 0 0 11.370.628 47.500 0 4.020.594 0 4.359.274 81.958 0 73.710 0 1.994.738 0 836.655 0 302.172
5 Provisions for warranty obligations 6 Other provisions C) LONG-TERM LIABILITIES (ADP 098 to 108)  1 Liabilities to undertakings within the group 2 Liabilities for loans, deposits, etc. of undertakings within the group 3 Liabilities to companies linked by virtue of participating interests 4 Liabilities for loans, deposits etc. of companies linked by virtue of participating interests 5 Liabilities for loans, deposits etc. 6 Liabilities for loans, deposits etc. 6 Liabilities for advance payments 8 Liabilities for securities 10 Other long-term liabilities 11 Deferred tax liability D) SHORT-TERM LIABILITIES (ADP 110 to 123) 1 Liabilities to undertakings within the group 2 Liabilities for loans, deposits, etc. of undertakings within the group 3 Liabilities for loans, deposits etc. of companies linked by virtue of participating interests 4 Liabilities for loans, deposits etc. 6 Liabilities for loans, deposits etc. 6 Liabilities for loans, deposits etc. 7 Liabilities for advance payments 8 Liabilities for advance payments 9 Liabilities for advance payments 8 Liabilities for advance payments 8 Liabilities for securities 10 Liabilities for securities 10 Liabilities for securities 11 Taxes, contributions and similar liabilities 12 Liabilities arising from the share in the result	095 096 097 098 099 100 101 102 103 104 105 106 107 108 109 110 111 112 113 114 115 116 117 118 119 120 121	0 0 17.888.446 0 0 0 0 0 0 13.365.366 47.500 0 4.475.580 0 5.257.999 316.620 0 62.611 0 0 793.023 0 793.023	0 0 15.438.722 0 0 0 0 0 0 11.370.628 47.500 0 4.020.594 0 4.359.274 81.958 0 73.710 0 0 1.994.738 0 836.655 0 0 331.730
5 Provisions for warranty obligations 6 Other provisions C) LONG-TERM LIABILITIES (ADP 098 to 108)  1 Liabilities to undertakings within the group 2 Liabilities for loans, deposits, etc. of undertakings within the group 3 Liabilities for loans, deposits etc. of companies linked by virtue of participating interests 4 Liabilities for loans, deposits etc. of companies linked by virtue of participating interests 5 Liabilities for loans, deposits etc. 6 Liabilities for advance payments 8 Liabilities for advance payments 9 Liabilities for securities 10 Other long-term liabilities 11 Deferred tax liability D) SHORT-TERM LIABILITIES (ADP 110 to 123) 1 Liabilities to undertakings within the group 2 Liabilities for loans, deposits, etc. of undertakings within the group 3 Liabilities for loans, deposits etc. of companies linked by virtue of participating interests 4 Liabilities for loans, deposits etc. 6 Liabilities for loans, deposits etc. 6 Liabilities for advance payments 8 Liabilities for advance payments 8 Liabilities for advance payments 9 Liabilities for securities 10 Liabilities for securities 10 Liabilities for securities 11 Taxes, contributions and similar liabilities 12 Liabilities arising from the share in the result 13 Liabilities arising from fixed assets held for sale	095 096 097 098 099 100 101 102 103 104 105 106 107 108 109 110 111 112 113 114 115 116 117 118 119 120 121	0 0 17.888.446 0 0 0 0 0 0 13.365.366 47.500 0 4.475.580 0 5.257.999 316.620 0 62.611 0 0 793.023 0 793.023 0 0	0 0 15.438.722 0 0 0 0 0 0 11.370.628 47.500 0 4.020.594 0 4.359.274 81.958 0 73.710 0 0 1.994.738 0 836.655 0 0 302.172
5 Provisions for warranty obligations 6 Other provisions C) LONG-TERM LIABILITIES (ADP 098 to 108)  1 Liabilities to undertakings within the group 2 Liabilities for loans, deposits, etc. of undertakings within the group 3 Liabilities for loans, deposits etc. of companies linked by virtue of participating interests 4 Liabilities for loans, deposits etc. 6 Liabilities for loans, deposits etc. 6 Liabilities for loans, deposits etc. 6 Liabilities for advance payments 8 Liabilities for advance payments 9 Liabilities for securities 10 Other long-term liabilities 11 Deferred tax liability D) SHORT-TERM LIABILITIES (ADP 110 to 123) 1 Liabilities to undertakings within the group 2 Liabilities for loans, deposits, etc. of undertakings within the group 3 Liabilities for loans, deposits etc. of companies linked by virtue of participating interests 4 Liabilities for loans, deposits etc. 6 Liabilities for loans, deposits etc. 6 Liabilities for loans, deposits etc. 6 Liabilities for securities 10 Liabilities for securities 10 Liabilities for securities 10 Liabilities for securities 11 Taxes, contributions and similar liabilities 12 Liabilities arising from the share in the result 13 Liabilities arising from fixed assets held for sale 14 Other short-term liabilities	095 096 097 098 099 100 101 102 103 104 105 106 107 108 109 110 111 112 113 114 115 116 117 118 119 120 121	0 0 17.888.446 0 0 0 0 0 0 13.365.366 47.500 0 4.475.580 0 5.257.999 316.620 0 62.611 0 0 793.023 0 793.023	0 0 15.438.722 0 0 0 0 0 0 11.370.628 47.500 0 4.020.594 0 4.359.274 81.958 0 73.710 0 0 1.994.738 0 836.655 0 0 302.172
5 Provisions for warranty obligations 6 Other provisions  C) LONG-TERM LIABILITIES (ADP 098 to 108)  1 Liabilities to undertakings within the group  2 Liabilities for loans, deposits, etc. of undertakings within the group  3 Liabilities for loans, deposits etc. of companies linked by virtue of participating interests 4 Liabilities for loans, deposits etc. of companies linked by virtue of participating interests 5 Liabilities for loans, deposits etc. 6 Liabilities for advance payments 8 Liabilities for advance payments 9 Liabilities for securities 10 Other long-term liabilities 11 Deferred tax liability  D) SHORT-TERM LIABILITIES (ADP 110 to 123) 1 Liabilities to undertakings within the group 2 Liabilities for loans, deposits, etc. of undertakings within the group 3 Liabilities for loans, deposits etc. of companies linked by virtue of participating interests 4 Liabilities for loans, deposits etc. 6 Liabilities for loans, deposits etc. 6 Liabilities for advance payments 8 Liabilities for advance payments 8 Liabilities for securities 10 Liabilities for securities 10 Liabilities for securities 11 Taxes, contributions and similar liabilities 12 Liabilities arising from the share in the result 13 Liabilities arising from fixed assets held for sale	095 096 097 098 099 100 101 102 103 104 105 106 107 108 109 110 111 112 113 114 115 116 117 118 119 120 121	0 0 17.888.446 0 0 0 0 0 0 13.365.366 47.500 0 4.475.580 0 5.257.999 316.620 0 62.611 0 0 793.023 0 793.023 0 0	0 0 15.438.722 0 0 0 0 0 11.370.628 47.500 0 4.020.594 0 4.359.274 81.958 0 73.710 0 0 1.994.738 0 836.655 0 531.730 302.172
5 Provisions for warranty obligations 6 Other provisions  C) LONG-TERM LIABILITIES (ADP 098 to 108)  1 Liabilities to undertakings within the group  2 Liabilities for loans, deposits, etc. of undertakings within the group  3 Liabilities to companies linked by virtue of participating interests 4 Liabilities for loans, deposits etc. of companies linked by virtue of participating interests 5 Liabilities for loans, deposits etc. 6 Liabilities to banks and other financial institutions 7 Liabilities for advance payments 8 Liabilities for securities 10 Other long-term liabilities 11 Deferred tax liability  D) SHORT-TERM LIABILITIES (ADP 110 to 123) 1 Liabilities to undertakings within the group 2 Liabilities for loans, deposits, etc. of undertakings within the group 3 Liabilities to companies linked by virtue of participating interests 4 Liabilities for loans, deposits etc. of companies linked by virtue of participating interests 5 Liabilities for loans, deposits etc. 6 Liabilities for loans, deposits etc. 6 Liabilities for loans, deposits etc. 7 Liabilities for securities 10 Liabilities to suppliers 9 Liabilities for securities 10 Liabilities to employees 11 Taxes, contributions and similar liabilities 12 Liabilities arising from the share in the result 13 Liabilities arising from fixed assets held for sale 14 Other short-term liabilities E) ACCRUALS AND DEFERRED INCOME	095 096 097 098 099 100 101 102 103 104 105 106 107 108 109 110 111 112 113 114 115 116 117 118 119 120 121 122 123 124	0 0 17.888.446 0 0 0 0 0 13.365.366 47.500 0 4.475.580 0 5.257.999 316.620 0 62.611 0 0 1.994.738 0 793.023 0 524.549 903.350 0 663.108	0 0 15.438.722 0 0 0 0 0 11.370.628 47.500 0 4.020.594 0 4.359.274 81.958 0 73.710 0 0 1.994.738 0 836.655 0 531.730 302.172
5 Provisions for warranty obligations 6 Other provisions  C) LONG-TERM LIABILITIES (ADP 098 to 108)  1 Liabilities to undertakings within the group  2 Liabilities for loans, deposits, etc. of undertakings within the group  3 Liabilities for loans, deposits etc. of companies linked by virtue of participating interests 4 Liabilities for loans, deposits etc. 5 Liabilities for loans, deposits etc. 6 Liabilities for loans, deposits etc. 6 Liabilities for advance payments 7 Liabilities for advance payments 8 Liabilities for securities 10 Other long-term liabilities 11 Deferred tax liability  D) SHORT-TERM LIABILITIES (ADP 110 to 123) 1 Liabilities to undertakings within the group 2 Liabilities for loans, deposits, etc. of undertakings within the group 3 Liabilities for loans, deposits etc. of companies linked by virtue of participating interests 4 Liabilities for loans, deposits etc. 6 Liabilities for loans, deposits etc. 6 Liabilities for loans, deposits etc. 6 Liabilities for advance payments 8 Liabilities for securities 10 Liabilities for securities 10 Liabilities for securities 10 Liabilities for securities 11 Taxes, contributions and similar liabilities 12 Liabilities arising from the share in the result 13 Liabilities arising from fixed assets held for sale 14 Other short-term liabilities	095 096 097 098 099 100 101 102 103 104 105 106 107 108 109 110 111 112 113 114 115 116 117 118 119 120 121 122 123	0 0 17.888.446 0 0 0 0 0 13.365.366 47.500 0 4.475.580 0 5.257.999 316.620 0 62.611 0 0 1.994.738 0 793.023 0 524.549 903.350 0	15.438.722 (10.00000000000000000000000000000000000

Submitter: Luka Ploče d.d.		Same period of the previous year Current period						
Item	ADP code		Quarter	Curren	Current period  Cumulative Quarter			
1		Cumulative 3	Quarter 4	5	Quarter 6			
I OPERATING INCOME (ADP 002 to 006)	001	75.234.031	21.196.546	97.347.565	19.536.733			
1 Income from sales with undertakings within the group	002	173.586	29.969		20.718			
2 Income from sales (outside group)	003	74.268.596	21.071.981					
3 Income from the use of own products, goods and services 4 Other operating income with undertakings within the group	004 005	159.232	34.108 0		8.642			
5 Other operating income (outside the group)	006	632.617	60.488		57.010			
II OPERATING EXPENSES (ADP 08+009+013+017+018+019+022+029)	007							
,		61.310.736	19.096.468		19.852.537			
1 Changes in inventories of work in progress and finished goods     2 Material costs (ADP 010 to 012)	008	47.878.953	15.154.468		15.781.567			
a) Costs of raw materials and consumables	010	4.444.505	898.660		638.075			
b) Costs of goods sold	011	37.255.270	12.579.798		13.087.668			
c) Other external costs	012	6.179.178	1.676.010	6.578.451	2.055.824			
3 Staff costs (ADP 014 to 016)	013	8.503.954	2.246.434		2.115.441			
a) Net salaries and wages	014	5.352.144	1.400.833		1.328.646			
b) Tax and contributions from salary costs c) Contributions on salaries	015	2.063.566	554.630		494.740			
4 Depreciation	016 017	1.088.244 2.692.196	290.971 941.246		292.055 794.314			
5 Other costs	017	1.635.607	654.294		1.044.558			
6 Value adjustments (ADP 020+021)	019	53.513	53.513		85.017			
a) fixed assets other than financial assets	020	10.633	10.633					
b) current assets other than financial assets	021	42.880	42.880	75.259	75.259			
7 Provisions (ADP 023 to 028)	022	546.513	46.513		31.640			
a) Provisions for pensions, termination benefits and similar obligations	023	527.747	27.747		31.640			
b) Provisions for tax liabilities c) Provisions for ongoing legal cases	024	18.766	0	, , , , , , , , , , , , , , , , , , ,				
d) Provisions for origonity legal cases d) Provisions for renewal of natural resources	025 026	18.766	18.766 0		(			
e) Provisions for warranty obligations	028	0	0					
f) Other provisions	028	0	0		(			
8 Other operating expenses	029	0	0	0	(			
III FINANCIAL INCOME (ADP 031 to 040)	030	140.527	19.594	1.317.254	1.215.457			
1 Income from investments in holdings (shares) of undertakings within	031	0	0	0	(			
the group		_	_	_				
2 Income from investments in holdings (shares) of companies linked by virtue of participating interests	032	0	0	0	(			
3 Income from other long-term financial investment and loans granted to undertakings within the group	033	0	0	0	(			
4 Other interest income from operations with undertakings within the group	034	6.951	1.927	11.863	6.823			
5 Exchange rate differences and other financial income from operations with undertakings within the group	035	0	0	0	(			
6 Income from other long-term financial investments and loans	036	0	0	0	(			
7 Other interest income	037	28.177	10.229	119.486	62.226			
8 Exchange rate differences and other financial income	038	98.406	2.049		994.278			
9 Unrealised gains (income) from financial assets	039	5.389	5.389					
10 Other financial income  IV FINANCIAL EXPENSES (ADP 042 to 048)	040	1.604	0 332.743		147.960			
1 Interest expenses and similar expenses with undertakings within the	041	1.488.024			736.510			
group  2 Exchange rate differences and other expenses from operations with	042	0	0	0	(			
undertakings within the group	043	0	0	0	(			
3 Interest expenses and similar expenses	044	711.255	193.920	739.746	163.983			
4 Exchange rate differences and other expenses	045	776.769	138.823		572.527			
5 Unrealised losses (expenses) from financial assets	046	0	0		(			
6 Value adjustments of financial assets (net)	047	0	0		(			
7 Other financial expenses V SHARE IN PROFIT FROM UNDERTAKINGS LINKED BY VRITUE	048	0	0		· ·			
OF PARTICIPATING INTERESTS	049	0	0	0	(			
VI SHARE IN PROFIT FROM JOINT VENTURES	050	0	0	0	(			
VII SHARE IN LOSS OF COMPANIES LINKED BY VIRTUE OF	051	0	0	0	(			
PARTICIPATING INTEREST			_					
VIII SHARE IN LOSS OF JOINT VENTURES  IX TOTAL INCOME (ADP 001+030+049 +050)	052 053	75.374.558	21.216.140	, and the second	20.752.190			
X TOTAL EXPENDITURE (ADP 007+041+051 + 052)	054	62.798.760	19.429.211		20.589.047			
XI PRE-TAX PROFIT OR LOSS (ADP 053-054)	055	12.575.798	1.786.929		163.143			
1 Pre-tax profit (ADP 053-054)	056	12.575.798	1.786.929		163.143			
2 Pre-tax loss (ADP 054-053)	057	0	0	0	(			
XII INCOME TAX	058	2.288.869	2.288.869					
XIII PROFIT OR LOSS FOR THE PERIOD (ADP 055-059)	059	10.286.929	-501.940		-1.349.867			
1 Profit for the period (ADP 055-059) 2 Loss for the period (ADP 059-055)	060 061	10.286.929	-501.940	***************************************	1 340 00			
DISCONTINUED OPERATIONS (to be filled in by undertakings subject		v with discontinued		U	-1.349.867			
XIV PRE-TAX PROFIT OR LOSS OF DISCONTINUED OPERATIONS								
(ADP 063-064)	062	0	0					
1 Pre-tax profit from discontinued operations	063	0	0					
2 Pre-tax loss on discontinued operations	064	0	0	0	C			

XV INCOME TAX OF DISCONTINUED OPERATIONS	065	0	0	0	0
1 Discontinued operations profit for the period (ADP 062-065)	066	0	0	0	0
2 Discontinued operations loss for the period (ADP 065-062)	067	0	0	0	0
TOTAL OPERATIONS (to be filled in only by undertakings subject to IF		continued operatio			
XVI PRE-TAX PROFIT OR LOSS (ADP 055-+062)	068	0	0	0	0
1 Pre-tax profit (ADP 068)	069	0	0	-	0
2 Pre-tax loss (ADP 068)	070	0	0	0	0
XVII INCOME TAX (ADP 058+065)	071	0	0	0	0
XVIII PROFIT OR LOSS FOR THE PERIOD (ADP 068-071)	072	0	0	0	0
1 Profit for the period (ADP 068-071)	073	0	0	0	0
2 Loss for the period (ADP 071-068)	074	0	0	0	0
APPENDIX to the P&L (to be filled in by undertakings that draw up con			<u> </u>	T	
XIX PROFIT OR LOSS FOR THE PERIOD (ADP 076+077)	075	0	0		0
1 Attributable to owners of the parent	076	0	0		0
2 Attributable to minority (non-controlling) interest	077	0	0	0	0
STATEMENT OF OTHER COMPRHENSIVE INCOME (to be filled in by u			504.040	0.547.000	4 0 40 007
I PROFIT OR LOSS FOR THE PERIOD  II OTHER COMPREHENSIVE INCOME/LOSS BEFORE TAX	078	10.286.929	-501.940	6.517.063	-1.349.867
(ADP 80+ 87)	079	0	0	0	0
III Items that will not be reclassified to profit or loss (ADP 081 to 085)	080	0	0	0	0
1 Changes in revaluation reserves of fixed tangible and intangible assets	081	0	0	0	0
2 Gains or losses from subsequent measurement of equity instruments at fair value through other comprehensive income	082	0	0	0	0
3 Fair value changes of financial liabilities at fair value through statement of profit or loss, attributable to changes in their credit risk	083	0	0	0	0
4 Actuarial gains/losses on the defined benefit obligation	084	0	0	0	0
5 Other items that will not be reclassified	085	0	0	0	0
6 Income tax relating to items that will not be reclassified	086	0	0	0	0
IV Items that may be reclassified to profit or loss (ADP 088 to 095)	087	0	0	0	0
1 Exchange rate differences from translation of foreign operations	088	0	0	0	0
2 Gains or losses from subsequent measurement of debt securities at fair value through other comprehensive income	089	0	0	0	0
3 Profit or loss arising from effective cash flow hedging	090	0	0	0	0
4 Profit or loss arising from effective hedge of a net investment in a foreign operation	091	0	0	0	0
5 Share in other comprehensive income/loss of companies linked by virtue of participating interests	092	0	0	0	0
6 Changes in fair value of the time value of option	093	0	0	0	0
7 Changes in fair value of forward elements of forward contracts	094	0	0	0	0
8 Other items that may be reclassified to profit or loss	095	0	0	0	0
9 Income tax relating to items that may be reclassified to profit or loss	096	0	0	0	0
V NET OTHER COMPREHENSIVE INCOME OR LOSS (ADP 080+087- 086 - 096)	097	0	0	0	0
VI COMPREHENSIVE INCOME OR LOSS FOR THE PERIOD (ADP 078+097)	098	10.286.929	-501.940	6.517.063	-1.349.867
APPENDIX to the Statement on comprehensive income (to be filled in	by undertaki	ings that draw up c	onsolidated statem	ents)	
VI COMPREHENSIVE INCOME OR LOSS FOR THE PERIOD (ADP 100+101)	099	0	0	0	0
1 Attributable to owners of the parent	100	0	0	0	0
2 Attributable to minority (non-controlling) interest	101	0	0		0
2 Auributable to minority (non-controlling) Interest	101	0	0	0	

### STATEMENT OF CASH FLOWS - indirect method for the period 01.01.2024 to 31.12.2024

in EUR

Submitter: Luka Ploče d.d.			In EUR
Item	ADP code	Same period of the previous year	Current period
1	2	3	4
Cash flow from operating activities  1 Pre-tax profit	004	10.575.700	0.000.070
2 Adjustments (ADP 003 to 010):	001 002	12.575.798 3.475.831	8.030.073 4.257.242
a) Depreciation	002	2.692.196	3.110.063
b) Gains and losses from sale and value adjustment of fixed tangible and	004	-18.002	330.034
intangible assets	004	-10.002	330.034
c) Gains and losses from sale and unrealised gains and losses and value adjustment of financial assets	005	37.491	71.088
d) Interest and dividend income	006	-35.128	-133.114
e) Interest expenses	007	711.255	739.746
f) Provisions	800	102.995	139.425
g) Exchange rate differences (unrealised)	009	-14.976	0
h) Other adjustments for non-cash transactions and unrealised gains and losses	010	0	0
I Cash flow increase or decrease before changes in working capital			
(ADP 001+002)	011	16.051.629	12.287.315
3 Changes in the working capital (ADP 013 to 016)	012	15.720.128	3.269.551
a) Increase or decrease in short-term liabilities	013	13.743.682	-172.749
b) Increase or decrease in short-term receivables	014	1.821.826	4.108.982
c) Increase or decrease in inventories	015	-25.833	-68.618
d) Other increase or decrease in working capital	016	180.453	-598.064
II Cash from operations (ADP 011+012)	017	31.771.757	15.556.866
4 Interest paid	018	-711.255	-739.746
5 Income tax paid	019	-7.065.083	-2.737.686
A) NET CASH FLOW FROM OPERATING ACTIVITIES (ADP 017 to 019)	020	23.995.419	12.079.434
Cash flow from investment activities			
1 Cash receipts from sales of fixed tangible and intangible assets	021	85.375	332.463
2 Cash receipts from sales of financial instruments	022	0	0
3 Interest received	023	35.128	131.349
4 Dividends received	024	1.604	1.764
5 Cash receipts from repayment of loans and deposits	025	0	0
6 Other cash receipts from investment activities	026	0	0
III Total cash receipts from investment activities (ADP 021 to 026)	027	122.107	465.576
1 Cash payments for the purchase of fixed tangible and intangible assets	028	-4.446.791	-3.050.957
2 Cash payments for the acquisition of financial instruments	029	0	0
3 Cash payments for loans and deposits for the period	030	-100.000	-351.041
4 Acquisition of a subsidiary, net of cash acquired 5 Other cash payments from investment activities	031 032	0	-3.000.000 0
IV Total cash payments from investment activities (ADP 028 to 032)		-4.546.791	
	033		-6.401.998
B) NET CASH FLOW FROM INVESTMENT ACTIVITIES (ADP 027 +033)  Cash flow from financing activities	034	-4.424.684	-5.936.422
1 Cash receipts from the increase in initial (subscribed) capital	035	l ol	0
2 Cash receipts from the issue of equity financial instruments and debt	036	0	0
financial instruments  3 Cash receipts from credit principals, loans and other borrowings	037	15.000.000	5.000.000
4 Other cash receipts from financing activities	038	13.000.000	3.000.000
V Total cash receipts from financing activities (ADP 035 to 038)	039	15.000.000	5.000.000
· · · · · · · · · · · · · · · · · · ·	039	15.000.000	5.000.000
Cash payments for the repayment of credit principals, loans and other borrowings and debt financial instruments	040	-21.528.072	-6.994.738
2 Cash payments for dividends	041	0	0
3 Cash payments for finance lease	042	0	0
4 Cash payments for the redemption of treasury shares and decrease in	043	0	0
initial (subscribed) capital		The state of the s	
5 Other cash payments from financing activities	044	-419.191	-383.072
VI Total cash payments from financing activities (ADP 040 to 044)	045	-21.947.263	-7.377.810
C) NET CASH FLOW FROM FINANCING ACTIVITIES (ADP 039 +045)	046	-6.947.263	-2.377.810
1 Unrealised exchange rate differences in respect of cash and cash equivalents	047	0	0
D) NET INCREASE OR DECREASE IN CASH FLOWS (ADP 020+034+046+047)	048	12.623.472	3.765.202
E) CASH AND CASH EQUIVALENTS AT THE BEGINNING OF THE PERIOD	049	4.490.474	17.113.946
F) CASH AND CASH EQUIVALENTS AT THE END OF THE PERIOD(ADP 048+049)	050	17.113.946	20.879.148

STATEMENT OF CHANGES IN EQUITY for the period from 01.01.24 to 31.12.24 in EUR

for the period from 01.01.24 to	01.1Z.Z-	•																in EUR	
tem	ADP code	Initial (subscribed) capital			Reserves for treasury shares	Treasury shares and holdings (deductible item)			Revaluation reserves	Fair value of financial assets through other comprehensive income (availabl	Cash flow hedge - effective portion	Hedge of a net investment in a foreign operation - effective portion	Other fair value reserves	Exchange rate differences from translation of foreign operations	Retained profit / loss brought forward	Profit/loss for the business year	Total attributable to owners of the parent	Minority (non- controlling) interest	Total capital and reserves
1	2					7							14	15	16	17	18 (3 to 6 - 7 + 8 to 17)		20 (18+19)
Previous period																	+ 8 to 17)		
1 Balance on the first day of the previous business year	01	22.454.947	11.693.820	1.122.747	1.181.838	141.524	0	3.037.997	7 0		0	0 (	0	0 (	0 17.440.426	6.609.950	63.400.201	0	63.400.201
2 Changes in accounting policies 3 Correction of errors	02 03	0	0	0	0	0	0				0	0 0	0	0 0	0 0	0 0	0	0	0
4 Balance on the first day of the previous business year (restated) (ADP 01 to	04	22.454.947	11.693.820	1.122.747	1.181.838	141.524	0	3.037.997	,		0	0	0	0	0 17.440.426	6 6.609.950	63.400.201	0	63.400.201
5 Profit/loss of the period	05	0	0	0	0	0	0	c c	) (		0	0 (	0	0 0	0 0	10.286.929	10.286.929	0	10.286.929
6 Exchange rate differences from translation of foreign operations	06	0	0	0	0	0	0	C	0		0	0 (	0	0 (	D (	0 0	0	0	0
7 Changes in revaluation reserves of fixed tangible and intangible assets	07	0	0	0	0	0	0	c	0	1	0	0 (	0	0 0	0	0	0	0	0
8 Gains or losses from subsequent measurement of financial assets at fair value	08										0						0		
through other comprehensive income (available for sale)				U	u	· ·			,		0	u (	0		'	0	U		
Profit or loss arising from effective cash flow hedge     Profit or loss arising from effective hedge of a net investment in a foreign	09	0	0	0	0	0	0	C	) C		0	0 (	0	0 (	0	0	0	0	0
operation	10	0	0	0	0	0	0	C	0 0		0	0	0	0	0	0	0	0	0
11 Share in other comprehensive income/loss of companies linked by virtue of participating interests	11	0	0	0	0	0	0	c	0		0	0 0	0	0 0	0	0	0	0	0
12 Actuarial gains/losses on the defined benefit obligation	12	0	0	0	0	0	0	C	0		0	0 (	0	0 0	0	0	0	0	0
13 Other changes in equity unrelated to owners 14 Tax on transactions recognised directly in equity	13 14	-37.696	37.696	0	0	0	0	0	0	1	0	0 (	0	0 0	0 (	0	0	0	0
15 Decrease in initial (subscribed) capital (other than arising from the pre-		0	U	U	ŭ	0	υ	,				_	_	_			U	U	0
bankruptcy settlement procedure or from the reinvestment of profit)	15	0	0	0	0	0	0			1	0	0	0	0	0	0	0	0	0
16 Decrease in initial (subscribed) capital arising from the pre-bankruptcy settlement procedure	16	0	0	0	0	0	0	C	0	)	0	0	0	0	0	0	0	0	0
17 Decrease in initial (subscribed) capital arising from the reinvestment of profit	17	0	0	0	0	0	0	C	) (	)	0	0	0	0 0	0	0	0	0	0
18 Redemption of treasury shares/holdings 19 Payments from members/shareholders	18 19	0	0	0	0	0	0	0	0		0	0 (	0	0 (	0 (	0 0	0	0	0
20 Payment of share in profit/dividend	20	0	0	0	0	0	0	C	0		0	0 (	0	0 0	0 0	0	0	0	0
21 Other distributions and payments to members/shareholders 22 Transfer to reserves according to the annual schedule	21 22	0	0	0	0	0	0	0	0		0	0 (	0	0 0	6.609.950	-6.609.950	0	0	0
23 Increase in reserves arising from the pre-bankruptcy settlement procedure	23	0	0	0	0	0	0				0	0 (	0	0 0	0 (	0 0	0	0	0
24 Balance on the last day of the previous business year reporting period (ADP 04 to 23)	24	22.417.251	11.731.516	1.122.747	1.181.838	141.524	0	3.037.997	,		0	0 (	0	0 (	24.050.376	6 10.286.929	73.687.130	0	73.687.130
04 to 23)  APPENDIX TO THE STATEMENT OF CHANGES IN EQUITY (to be filled in by und	ertakings th	nat draw up financial st	atements in accordance	with the IFRS)					<u> </u>		<u> </u>	1	1		1	1			
I OTHER COMPREHENSIVE INCOME OF THE PREVIOUS PERIOD, NET OF TAX (ADP 06 to 14)	25	-37.696	37.696	0	0	0	0	c	0		0	0	0	0	0	0	0	0	0
II COMPREHENSIVE INCOME OR LOSS FOR THE PREVIOUS PERIOD (ADP 05+25)	26	-37.696	37.696	0	0	0	0	C	0		0	0	0	0	0	10.286.929	10.286.929	0	10.286.929
III TRANSACTIONS WITH OWNERS IN THE PREVIOUS PERIOD RECOGNISED DIRECTLY IN EQUITY (ADP 15 to 23)	27	0	0	0	0	0	0	C	0		0	0	0	0 0	6.609.950	-6.609.950	0	0	0
Current period 1 Balance on the first day of the current business year	28	22.417.251	11.731.516	1.122.747	1.181.838	141.524	0	3.037.997	,1	ıl	ol	ol (	nI .	ol c	24.050.376	10.286.929	73.687.130	0	73.687.130
2 Changes in accounting policies	29	0	0	0	0	0	0	0.007.007	) (		0	0 (	0	0 0	0 (	0 0	0	0	0
3 Correction of errors	30	0	0	0	0	0	0	(	0		0	0 (	0	0 (	0 (	0	0	0	0
4 Balance on the first day of the current business year (restated) (AOP 28 to 30)	31	22.417.251	11.731.516	1.122.747	1.181.838	141.524	0	3.037.997	'		0	0	0	0	24.050.376	6 10.286.929	73.687.130	0	73.687.130
5 Profit/loss of the period	32	0	0	0	0	0	0	C	0		0	0 (	0	0 (	0 0	6.517.063	6.517.063	0	6.517.063
6 Exchange rate differences from translation of foreign operations	33			u a	u		0		,		0						0	0	0
7 Changes in revaluation reserves of fixed tangible and intangible assets  8 Gains or losses from subsequent measurement of financial assets at fair value	34	0	U	0	0	0	0	C	C		•	1			(	0	0	0	0
8 Gains or losses from subsequent measurement of financial assets at fair value through other comprehensive income (available for sale)	35	0	0	0	0	0	0	0	) c		0	0 (	0	0 0	0	0	0	0	0
9 Profit or loss arising from effective cash flow hedge	36	0	0	0	0	0	0	(	) (		0	0 (	0	0 (	0	0	0	0	0
10 Profit or loss arising from effective hedge of a net investment in a foreign operation	37	0	0	0	0	0	0		) (		0	0 (	0	0 0	0	0 0	0	0	0
operation  11 Share in other comprehensive income/loss of companies linked by virtue of					_	-										-			
participating interests 12 Actuarial gains/losses on the defined benefit obligation	38 39	0	0	0	0	0	0	'			0	0 0	0	0 0	0 0	0	0	0	0
13 Other changes in equity unrelated to owners	40	0	U	0	0	0	0	0			0	0 0	0	0 0	0	0 0	0	0	0
14 Tax on transactions recognised directly in equity	41	0	0	0	0	0	0	C	0		0	0 (	0	0 0	0	0	0	0	0
15 Decrease in initial (subscribed) capital (other than arising from the pre- bankruptcy settlement procedure or from the reinvestment of profit)	42	0	0	0	0	0	0	0	0		0	0 0	0	0 0	0	0	0	0	0
16 Decrease in initial (subscribed) capital arising from the pre-bankruptcy settlement procedure	43	0	0	0	0	0	0		0		0	0	0	0 0	0	0	0	0	0
17 Decrease in initial (subscribed) capital arising from the reinvestment of profit	44	0	0	n	n	0	0	,	,		0	0	0	0	,	0 0	0	n	0
18 Redemption of treasury shares/holdings	45	0	0	0	0	0	0		,		0	0	0	0	0	0 0	0	0	0
19 Payments from members/shareholders	46	0	0	0	0	0	0	C	) (		0	0 0	0	0 0	0 0	0 0	0	0	0
20 Payment of share in profit/dividend 21 Other distributions and payments to members/shareholders	47 48	0	0	0	0	0	0	0	0		0	0 0	0	0 0	10.286.929	0 -10.286.929	0	0	0
22 Carryforward per annual plane	49	0	0	0	0	0	0	0	0		0	0 0	0	0 0	0 (	0 0	0	0	0
23 Increase in reserves arising from the pre-bankruptcy settlement procedure 24 Balance on the last day of the current business year reporting period (ADP	50	0	0	0	0	0	0				0	0 0	0	0 (	0	0	0	0	0
31 to 50)	51	22.417.251		1.122.747	1.181.838	141.524	0	3.037.997			0	0	0	0 (	34.337.305	6.517.063	80.204.193	0	80.204.193
APPENDIX TO THE STATEMENT OF CHANGES IN EQUITY (to be filled in by und	ertakings th	nat draw up financial st	atements in accordance	with the IFRS)										1	1	1			
I OTHER COMPREHENSIVE INCOME FOR THE CURRENT PERIOD, NET OF TAX (ADP 33 to 41)	52	0	0	0	0	0	0	C	0		0	0	0	0	0	0	0	0	0
II COMPREHENSIVE INCOME OR LOSS FOR THE CURRENT PERIOD (ADP 32 do 52)	53	0	0	0	0	0	0	C	0		0	0	0	0 0	0	6.517.063	6.517.063	0	6.517.063
III TRANSACTIONS WITH OWNERS IN THE CURRENT PERIOD RECOGNISED DIRECTLY IN EQUITY (ADP 42 to 50)	54	0	0	0	0	0	0	C	0		0	0	0	0	10.286.92	-10.286.929	0	0	0

(drawn up for quarterly	reporting periods)					
Name of the issuer: Luka Ploče d.d						
Personal identification number (OIB): 51228874907						
Reporting period: 01.01.202430.09.2024.						

NOTES TO FINANCIAL STATEMENTS - TFI

Notes to financial statements for quarterly periods include:

- a) explanation of business events relevant to understanding changes in the statement of financial position and financial performance for the reporting semi-annual period of the issuer with respect to the last business year: information is provided regarding these events and relevant information published in the last annual financial statement is updated (items 15 to 15C IAS 34 Interim financial reporting)
- b) information on the access to the latest annual financial statements, for the purpose of understanding information published in the notes to financial statements drawn up for the semi-annual reporting period
- c) a statement explaining that the same accounting policies are applied while drawing up financial statements for the semi-annual reporting period as in the latest annual financial statements or, in the case where the accounting policies have changed, a description of the nature and effect of the changes (item 16.A (a) IAS 34 Interim financial reporting)
- d) a description of the financial performance in the case of the issuer whose business is seasonal (items 37 and 38 IAS 34 Interim financial reporting)
- e) other comments prescribed by IAS 34 Interim financial reporting
- f) in the notes to quarterly periods financial statements, in addition to the information stated above, information in respect of the following matters shall be disclosed:
- 1. undertaking's name, registered office (address), legal form, country of establishment, entity's registration number and, if applicable, the indication whether the undertaking is undergoing liquidation, bankruptcy proceedings, shortened termination proceedings or extraordinary administration
- 2. adopted accounting policies (only an indication of whether there has been a change from the previous period)
- 3. the total amount of any financial commitments, guarantees or contingencies that are not included in the balance sheet, and an indication of the nature and form of any valuable security which has been provided; any commitments concerning pensions of the undertaking within the group or company linked by virtue of participating interest shall be disclosed separately
- 4. the amount and nature of individual items of income or expenditure which are of exceptional size or incidence
- 5. amounts owed by the undertaking and falling due after more than five years, as well as the total debts of the undertaking covered by valuable security furnished by the undertaking, specifying the type and form of security
- 6. average number of employees during the financial year
- 7. where, in accordance with the regulations, the undertaking capitalised on the cost of salaries in part or in full, information on the amount of the total cost of employees during the year broken down into the amount directly debiting the costs of the period and the amount capitalised on the value of the assets during the period, showing separately the total amount of net salaries and the amount of taxes, contributions from salaries and contributions on salaries
- 8. where a provision for deferred tax is recognised in the balance sheet, the deferred tax balances at the end of the financial year, and the movement in those balances during the financial year
- 9. the name and registered office of each of the undertakings in which the undertaking, either itself or through a person acting in their own name but on the undertaking's behalf, holds a participating interest, showing the proportion of the capital held, the amount of capital and reserves, and the profit or loss for the latest financial year of the undertaking concerned for which financial statements have been adopted; the information concerning capital and reserves and the profit or loss may be omitted where the undertaking concerned does not publish its balance sheet and is not controlled by another undertaking
- 10. the number and the nominal value or, in the absence of a nominal value, the accounting par value of the shares subscribed during the financial year within the limits of the authorised capital
- 11. the existence of any participation certificates, convertible debentures, warrants, options or similar securities or rights, with an indication of their number and the rights they confer
- 12. the name, registered office and legal form of each of the undertakings of which the undertaking is a member having unlimited liability
- 13. the name and registered office of the undertaking which draws up the consolidated financial statements of the largest group of undertakings of which the undertaking forms part as a controlled group member
- 14. the name and registered office of the undertaking which draws up the consolidated financial statements of the smallest group of undertakings of which the undertaking forms part as a controlled group member and which is also included in the group of undertakings referred to in point 13
- 15. the place where copies of the consolidated financial statements referred to in points 13 and 14 may be obtained, provided that they are available
- 16. the nature and business purpose of the undertaking's arrangements that are not included in the balance sheet and the financial impact on the undertaking of those arrangements, provided that the risks or benefits arising from such arrangements are material and in so far as the disclosure of such risks or benefits is necessary for the purposes of assessing the financial position of the undertaking
- 17. the nature and the financial effect of material events arising after the balance sheet date which are not reflected in the profit and loss account or balance sheet

Company Luka Ploče d.d.

- a) Refer to the MANAGEMENT REPORT for quarter 4 of 2024.
- b) The latest annual financial statements of the issuer can be accessed on the Issuer's official website: www.lukaploce.hr; the Zagreb Stock Exchange website: www.zse.hr; as well as on the Official register of prescribed information (HANFA).
- c) Accounting policies consistent with those applied in the audited annual finacial statements for the year ended 31 December 2023, have been applied to the quarterly reporting for 2024. These are in accordance with International Financial Reporting Standards as adopted in the EU.
- d) Not applicable
- e) Not applicable

#### 1. Luka Ploče d.d.

Trg kralja Tomislava 21, 20340 Ploče, Croatia

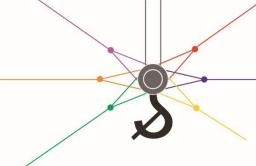
MBS:090006523; Commercial court in Split, Permanent services in Dubrovnik

OIB: 51228874907 MB: 03036138

The principle activities of the Company: port services (handling of goods), storage and wholesale and retail services in domestic and foreign trade.

- 2. Accounting policies consistent with those applied in the audited annual finacial statements for the year ended 31 December 2023, have been applied to the quarterly reporting for 2024. These are in accordance with International Financial Reporting Standards as adopted in the EU.
- 3. The Company does not have any financial commitments, guarantees or contingencies that are not included in the balance sheet.
- 4. Refer to the MANAGEMENT REPORT for quarter 4 of 2024.
- 5. The Company has liabilities relating to leases under IFRS 16 (4,130,071 EUR), long term bank borrowings for purchased PPE against which insurance policies have been secured (8,703,961 EUR) and liabilities towards the State for sold apartments sold on credit to its employees in accordance with the legal regulations of the Republic of Croatia in the ealry 1990's and which are secured by mortgages on the apartments (61,159EUR).
- 6. The average number of employees during quarter 4 of 2024: 382.
- 7. The Company has not capitalised on the cost of salaries in part or in full.
- 8. Deferred tax amounts to 185,673 EUR on 31 December 2023 and 172,656 EUR on 31 December 2024.
- 9. The Company has an equity stake in 2 associates, namely (1) Lučka sigurnost d.o.o. Trg kralja Tomislava 21, 20340 Ploče in which it holds a 49% stake and (2) Vizir d.o.o. Trg kralja Tomislava 21, 20340 Ploče in which it holds a 49% stake. Refer to note 20 and note 33 in the audited financial statements for the year ended 31 December 2023. There were no changes to said in 2024.
- 10. The share capital of the Company as at 31 December 2024 comprises 422,967 shares. The nominal value amounts to 53 EUR.
- 11. The Company has no participation certificates, convertible debentures, warrants, options or similar securities or rights.
- 12. Not applicable
- 13. The consolidated financial statements of the Issuer refer to the largest group of undertakings of which the undertaking forms part as a controlled group member. The Issuer is not a controlled member of any other group. Refer to point 1 above for detail regarding name and registered office of the Issuer who is repsonible for preparing consolidated financial statements.
- 14. Not applicable
- 15. The Company prepares the consoidated financial statements which are published on the websites: www.lukaploce.hr i www.zse.hr
- 16. Not applicable
- 17. There were no material events arising after the balance sheet date which were not reflected in the profit and loss account or balance sheet at 31.12.2024.





Trg kralja Tomislava 21, 20340 Ploče - Hrvatska • OIB: 51228874907 • www.luka-ploce.hr

# STATEMENT OF RESPONSIBILITY FOR COMPILING THE QUARTERLY REPORT

To the best of our knowledge, the quarterly financial statements of the Issuer Luka Ploče d.d. ("the Company") are prepared in accordance with International Financial Reporting Standards (IFRS) and the Croatian Accounting Act that is enforce on the date of issuance of this report.

The unaudited separate financial statements of the Company Luka Ploče d.d. and the unaudited consolidated financial statements of the Luka Ploče Group for the period 1 January 2023 to 31 December 2024 give a true and objective view of the assets and liabilities, financial position, profit or loss of the Company and the companies included in the consolidation as a whole.

The interim management report objectively presents the development and results of business activities of the Company and the companies included in the consolidation as a whole, as well as a description of the most significant risks and uncertainties to which they are exposed.

Hrvoje Livaja President of the Management Board Daniela Marelić Member of the Management Board

Ploče, 24.02.2025.

The Company is registered at the Commercial court in Split, Permanent services in Dubrovnik under the Registered Company Number (MBS): 090006523, Company Identification Number (OIB): 51228874907, The capital stock in the amount of 22.417.251,00 EUR was paid in full. Luka Ploče d.d. issued a total of 422.967 ordinary shares, in the nominal amount of 53,00 EUR. President of the Management Board: Hrvoje Livaja, Management Board member: Daniela Marelić